AURORALIGHT

PROJECT:

SKU #:

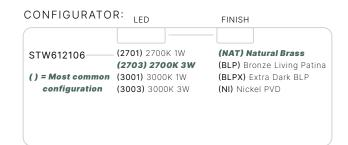
TYPE:

LUMISTEP

STW612106

The Lumistep is a surface-mounted LED wall light that offers excellent illumination of walls and walkways mounted at 24 to 36" height or subtle, well-distributed light when mounted low on a stair riser.

- Dual listed for interior and exterior wet location use
- Thermally Integrated® w/ Copper Core Technology®
- . Cree LED™ XP-L® High Density
- Ideal for stairs, pathways and architecture
- LED Adjustability: light source adjustable from 0° to 35° relative to horizontal

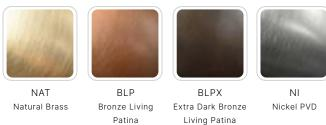


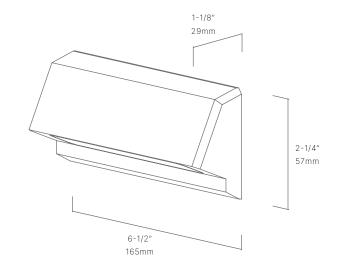
FIXTURE DIMENSIONS	L6-1/2" x W1-1/8" x H2-1/4"
LIGHT SOURCE	Integrated LED
COLOR TEMPERATURES	2700K, 3000K
WATTAGES	1W, 3W
CRI (RA)	80 CRI, 90 CRI
VOLTAGE	12V
DELIVERED LUMENS	110lm (3000K)
DIMMABLE	Yes, Dim to <10% via Transformer
DRIVER	Yes, 12V Integral Constant Current
TRANSFORMER	12V AC/DC (Supplied by others)
MOUNT	Included Backplate
FINISH	Included Natural Brass
MATERIAL	Brass
WIRE LENGTH	24"
LOCATION	Exterior Damp
CERTIFICATIONS	UL, IP66, Dark Sky

^{*}For complete warranty terms, please visit: www.auroralight.com/warranty/



AVAILABLE FINISHES:







P. 760.931.2910

O. 2742 Loker Ave. W Carlsbad CA 92010