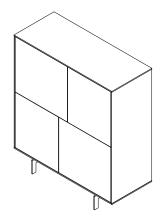

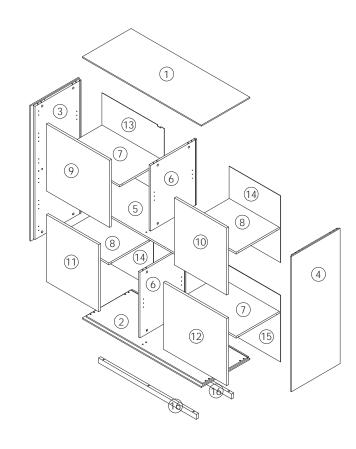
Assembly Instructions
Birmingham Cabinet





PLEASE NOTE: Check that you have received all components and hardware before assembling. If you are missing any parts, contact your retailer.

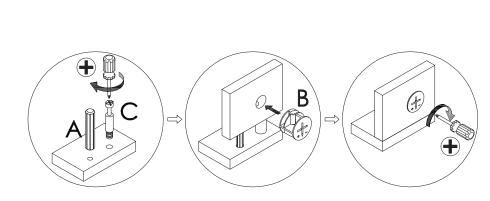




eurøstyle Assembly Instructions Birmingham Cabinet

PLEASE NOTE: Check that you have received all components and hardware before assembling. If you are missing any parts, contact your retailer.

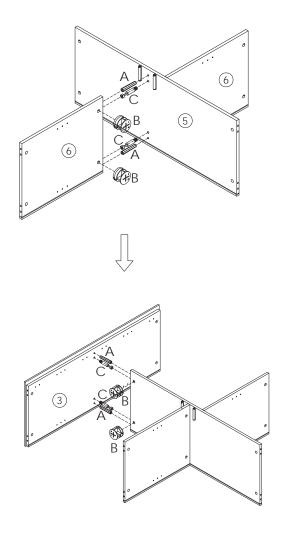
1



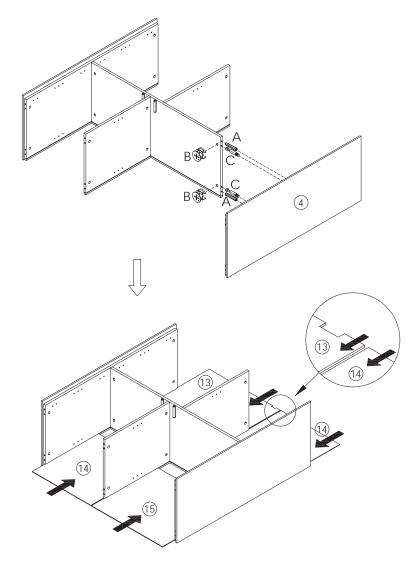
Assembly Instructions
Birmingham Cabinet

PLEASE NOTE: Check that you have received all components and hardware before assembling. If you are missing any parts, contact your retailer.

3



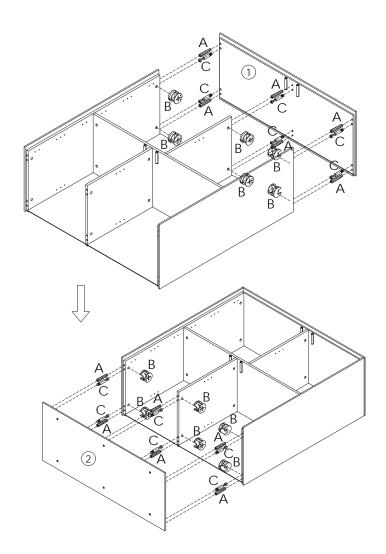
4



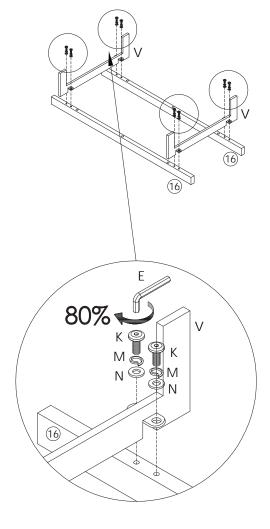
Assembly Instructions
Birmingham Cabinet

PLEASE NOTE: Check that you have received all components and hardware before assembling. If you are missing any parts, contact your retailer.

5



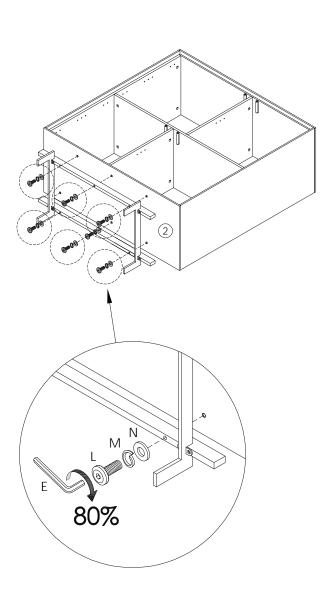
6



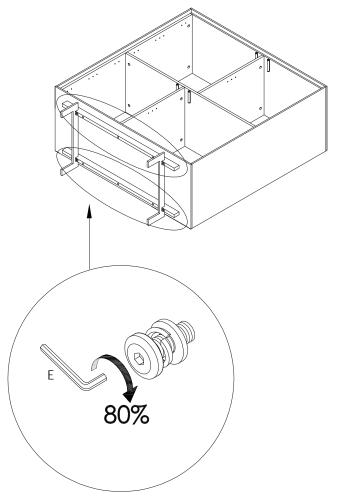
Assembly Instructions
Birmingham Cabinet

PLEASE NOTE: Check that you have received all components and hardware before assembling. If you are missing any parts, contact your retailer.

7



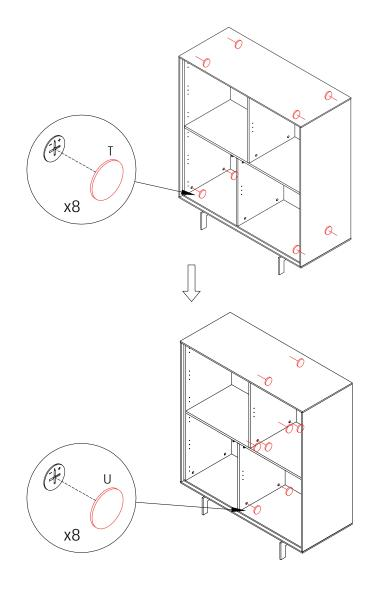
8



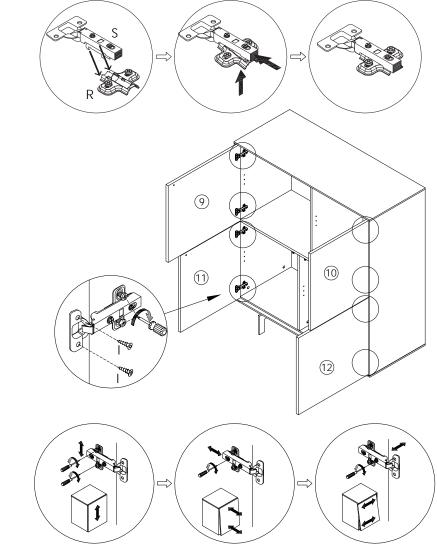
Assembly Instructions
Birmingham Cabinet

PLEASE NOTE: Check that you have received all components and hardware before assembling. If you are missing any parts, contact your retailer.

9



10

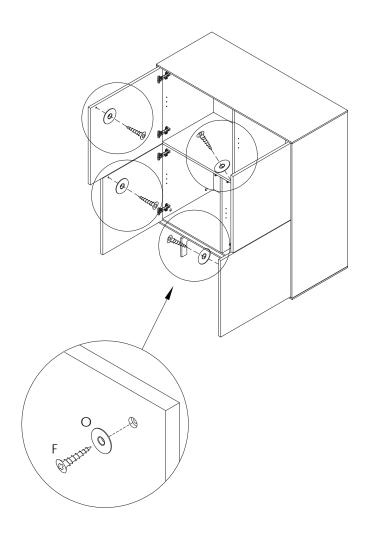


During assembly, hand tighten screws only. When the screws are in place, tighten completely.

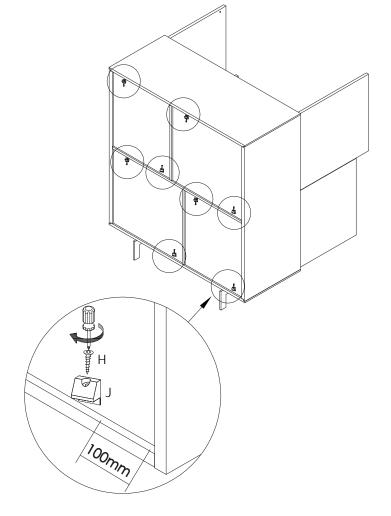
Assembly Instructions
Birmingham Cabinet

PLEASE NOTE: Check that you have received all components and hardware before assembling. If you are missing any parts, contact your retailer.

11



12



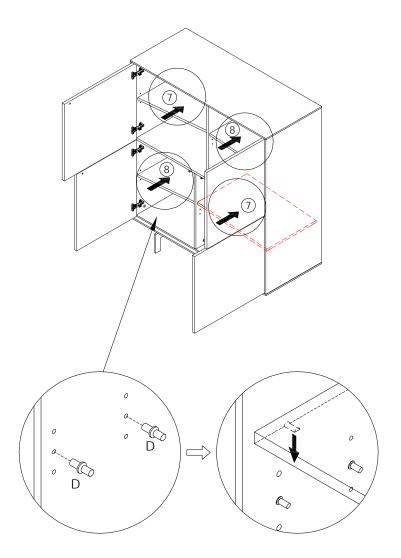
During assembly, hand tighten screws only. When the screws are in place, tighten completely.



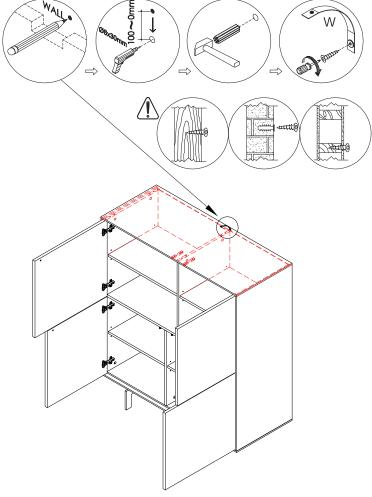
Assembly Instructions
Birmingham Cabinet

PLEASE NOTE: Check that you have received all components and hardware before assembling. If you are missing any parts, contact your retailer.

13



14



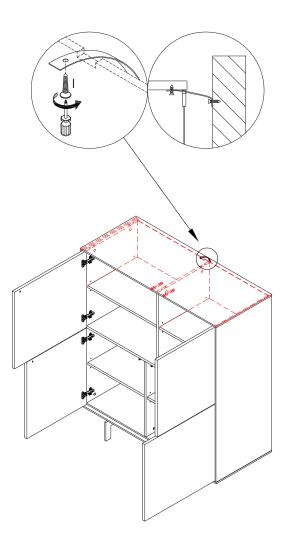
During assembly, hand tighten screws only. When the screws are in place, tighten completely.



Assembly Instructions
Birmingham Cabinet

PLEASE NOTE: Check that you have received all components and hardware before assembling. If you are missing any parts, contact your retailer.

15



16

