

UBC

12th FishBase Symposium

Big Old Data and Shiny New Insights: Using FishBase for Research

Book of Abstracts

2000

THE PEW CHARITABLE TRUSTS

Big Old Data and Shiny New Insights: Using FishBase for Research

Book of Abstracts

12th FishBase Symposium Beaty Museum of Biodiversity University of British Columbia, Vancouver, Canada

M.L.D. Palomares, E. Taylor and D. Pauly (editors)

A report prepared by the *Sea Around Us* for the Paul G. Allen Family Foundation, the Pew Charitable Trusts and the Consulate General of France in Vancouver

8 September 2014



TABLE OF CONTENTS

Program	1
Background	3
Sponsors	
Hosts	
Welcome addresses	
John W. Hepburn, VP Research, UBC	7
Ted Schmitt, Vulcan and Paul G. Allen Family Foundation	9
Eric Taylor, Beaty Biodiversity Museum	
Symposium rationale (Daniel Pauly, Sea Around Us)	
Abstracts	
From data to best available knowledge: recent developments in FishBase	
Rainer Froese	13
Catalog of Fishes: the global nomenclator and taxonomic authority for fishes	
William N. Eschmeyer	19
New classification of bony fishes in FishBase?	
Nicolas Bailly	24
OsteoBase: an online interactive tool for osteological knowledge and identifica	tion
Sandrine Tercerie	
Fish-BoL: the global barcoding initiative for all fishes of the world	
Robert Hanner	39
Multi-model ensemble projections of climate change effects on global ma	
biodiversity	
Wiliam Cheung	53
The role of FishBase in trophic ecosystem modelling	
Francisco Arreguin-Sanchez	58
NF-UBC Nereus Program: to advance our understanding of the future of fisher	
Yoshitaka Ota	65
Making big data available: the University of British Columbia Institute	
Fisheries Field Record Lab notebooks experience	- J
Robert Stibravy	70
Spaceship Earth – summary of an unusual international roundtable	
Cornelia E. Nauen	74
IsotopeBase: a new stable isotope-based trophic addition to FishBase	
SeaLifeBase	
Todd Miller	78
Problems in capture fisheries in the Philippines: costs of inaction	
	82
Estimation of mean trophic level of the bottom trawl fishery in the north-eas	
Aegean Sea (Eastern Mediterranean)	
Çetin Keskin	86
Occurrence of Brazilian freshwater fish species by state	
Katia Freire	91
Closing remarks (Kostas Stergiou, Aristotle University of Thessaloniki)	
Acknowledgements	

PROGRAM

Time	Title of talk	Name of speaker	Affiliation	Email
9:00 - 9:10	Welcome address	John W. Hepburn	Vice President Research & International,	
			UBC, Vancouver, Canada	
9:10 - 9:20	Welcome address	Ted Schmitt	Head, Technology Projects, Vulcan and Paul	
			G. Allen Family Foundation	
9:20 - 9:40	Welcome address	Rick Taylor	Professor of Zoology, Director and Curator of	etaylor@zoology.ubc.ca
			Fishes, Beaty Museum of Biodiversity, UBC,	
			Vancouver, Canada	
9:40 - 10:00	Symposium rationale	Daniel Pauly	Principal Investigator, Sea Around Us,	d.pauly@fisheries.ubc.ca
			Fisheries Centre, UBC, Vancouver Canada	
10:00 - 10:30	Coffee break			
10:30 - 10:50	From data to best available knowledge:	Rainer Froese	FishBase Consortium Coordinator, GEOMAR	rfroese@geomar.de
	recent developments in FishBase		Helmholtz-Centre for Ocean Research, Kiel,	
			Germany	
10:50 - 11:10	Catalog of Fishes: the global nomenclator	William N. Eschmeyer	Curator Emeritus, Ichthyology, Academy of	b.eschmeyer@calacademy.org
	and taxonomic authority for fishes		Science, San Francisco, California, USA	
11:10 - 11:30	New classification of bony fishes in	Nicolas Bailly	FishBase Project Manager, WorldFish and	n.bailly@cgiar.org
	FishBase?		FishBase Information and Research Group,	
			Los Baños, Philippines	
11:30 - 11:50	OsteoBase: an online interactive tool for	Sandrine Tercerie	Chargée de mission Référentiel taxonomique,	tercerie@mnhn.fr
	osteological knowledge and identification		Service du Patrimoine Naturel, Muséum	
			national d'Histoire naturelle	
11:50-12:10	FISH-BoL: the global barcoding initiative	Robert Hanner	Associate Director, Canadian Barcode of Life	rhanner@uoguelph.ca
	for all fishes of the world		Network, Biodiversity Institute of Ontario,	
			University of Guelph, Canada	
12:10 - 13:30	Lunch break			

PROGRAM

13:30 - 13:50	Multi-model ensemble projections of climate	William Cheung	Associate Professor, Changing Oceans	w.cheung@fisheries.ubc.ca
	change effects on global marine biodiversity		Research Unit, Fisheries Centre, UBC	
13:50 - 14:10	The role of FishBase in trophic ecosystem modelling	Francisco Arreguin-Sanchez (presented by Manuel Zetina- Réjon)	Professor, Centro Interdisciplinario de Ciencias Marinas del IPN, Mexico	farregui@ipn.mx
14:10 - 14:30	NF-UBC Nereus Program: to advance our understanding of the future of fisheries	Yoshitaka Ota	Co-Director Nereus Program, Fisheries Centre, UBC	y.ota@fisheries.ubc.ca
14:30-14:50	Making big data available: the University of British Columbia Institute of Fisheries field record lab notebooks experience	Robert Stibravy	Digital Projects Librarian, Digital Initiatives Irving K. Barber Learning Centre, UBC	robert.stibravy@ubc.ca
14:50-15:10	Spaceship Earth - summary of an unusual international roundtable	Cornelia Nauen (presented by Rashid Sumaila)	Mundus Maris, Brussels, Belgium	info@mundusmaris.org
15:10 - 15:40	Coffee break			
15:40 - 16:00	IsotopeBase: a new stable isotope-based trophic addition to FishBase and SeaLifeBase	Todd Miller (presented by ML Deng Palomares)	Head of Fisheries, Division of Fish and Wildlife, Commonwealth of the Northern Mariana Islands, Saipan, Marianas Protectorate	tmiller.dfw@gmail.com
16:00 - 16:20	Problems in capture fisheries in the Philippines: costs of inaction	Vincent Hilomen	Executive Director for Priority Programmes, Biodiversity Management Bureau, Department of Environment and Natural Resources, Republic of the Philippines	vvhilomen@up.edu.ph
16:20 – 16:40Estimation of mean trophic level of the bottom trawl fishery in the North-eastern Aegean Sea (Eastern Mediterranean)		Çetin Keskin	Professor, Istanbul University, Faculty of Fisheries, Istanbul, Turkey	seahorse@istanbul.edu.tr
16:40-17:00	Occurrence of Brazilian freshwater fish species by state	Kátia Freire	Professora Adjunta, Centro de Ciências Biológicas e da Saúde Núcleo de Engenharia de Pesca, Universidade Federal de Sergipe, Sergipe, Brazil and CAPES/Brazil	kfreire2006@yahoo.com.br
17:00-17:20	Summary and closing	Kostas Stergiou	Chair, FishBase Consortium, Aristotle University of Thessaloniki, Greece	kstergio@bio.auth.gr

BACKGROUND

The FishBase Symposium, held in tandem with the FishBase Consortium Annual Meeting, is usually a local event, emphasizing the contributions of the Vice Chair's institution to FishBase (www.fishbase.org), an online information system on all fishes of the world. The FishBase Consortium is made up of 9 international members, i.e., three European natural history museums, three universities (Fisheries Centre, UBC included), and 3 non-government organisations (details at www.fishbase.org/home).

The FishBase Symposium comes to Vancouver in September 2014 with its theme being embodied in the title, "Big Old Data and Shiny New Insights: Using FishBase for Research" in line with the growing use of "big" data in research meta-analyses.

FishBase is used in research. Google Scholar indicates an h-index=10 for 5,217 citations since its first CD-ROM version was released in 1995. Google Web Analytics run on all of the 9 FishBase mirror sites indicates an average of 0.4M unique visits and about 45M hits a month globally. About 21% of this usage is coming from Canada, and about 3% specific to Vancouver (with a browsing average of 9 pages per visit). The UBC community registers a monthly usage average of 3,500 visitors with a browsing average of 11 pages per visit. From a collection of 227 peer-reviewed articles citing or using FishBase data, 39 are from Canadian institutions, the Sea Around Us research group being one of them.

FishBase's coverage is global, and not only specific to fisheries. A recent Web of Science citation analysis, for instance, shows that parasitologists, among others, cite FishBase the most.

Its long history (25 years since inception) permitted an evolution from a global species database geared for use by fisheries scientists to an information system that offers, in addition to scientific and common names, distribution, ecological and biological data, and research tools for a wide range of fish-related disciplines. The Sea Around Us, the Beaty Museum, and a few other Canadian institutions in collaboration with the FishBase Information and Research Group (FIN) contributed to this evolution.

The Symposium scheduled for 8 September 2014 at the Beaty Museum Auditorium, UBC, Vancouver, Canada is a joint event between the Sea Around Us and the Beaty Museum with funding support from the Consulate General of France in Vancouver, the Nereus Program of the Fisheries Centre and the FishBase Information and Research Group, Los Baños, Laguna, Philippines.

BACKGROUND

FishBase Symposiums are traditionally geared towards the local research community of the organizer's institution. This year however, we endeavour to extend our reach to collaborators from within Canada, the USA, Brazil, Turkey, the Philippines and Europe. The invited speakers are either FishBase users, collaborators, educators with the aim of teaching FishBase as a research tool or researchers with the aim of linking their research or projects with FishBase. They will talk about the importance of FishBase in "big" data research meta-analyses from taxonomy and nomenclature (William Eschmeyer, California Academy of Science; Nicolas Bailly, WorldFish), to Bayesian predictions of life history parameters (Rainer Froese, GEOMAR, Kiel, Germany) and applications to country-specific fisheries-related case studies (Vincent Hilomen, Department of Environment and Natural Resources, Philippines; Çetin Késkin, Istanbul University, Turkey; Kátia Freire, Universidade Federal de Sergipe, Brazil). Studies in global climate change (William Cheung, Changing Oceans Research Unit, Fisheries Centre), ecosystem-based management (Francisco Arreguin Sanchez, Centro Interdisciplinario de Ciencias Marinas del IPN, Mexico), socioeconomics (Yoshitaka Ota, Nereus Program, Fisheries Centre) and links with other fish-related projects (Sandrine Tercerie, OsteoBase Muséum National d'Histoire Naturelle, France; Robert Hanner, Fish-BoL, University of Guelph, Canada; Todd Miller, IsotopeBase, Division of Fish and Wildlife, Saipan, Marianas) will complete the gamut of research applications for which FishBase is used.

With the agreement of the invited speakers, the Symposium proceedings will be published in the FishBase section of the journal ACTA Icthyologica et Pescatoria.

It is also hoped that the Symposium will generate more active collaborations between the Fisheries Centre (Sea Around Us in particular) and the representatives of other institutions, and in particular with the Beaty Museum.

SPONSORS

The Sea Around Us, Fisheries Centre, UBC

The Beaty Museum of Biodiversity, UBC

The Consulate General of France in Vancouver

The Nereus Program, Fisheries Centre, UBC

The FishBase Information and Research Group





BEATY BIODIVERSITY



Liberté · Égalité · Fraternité **RÉPUBLIQUE FRANÇAISE** CONSULAT GÉNÉRAL



HOSTS

Maria Lourdes 'Deng' PALOMARES

Senior Research Associate, Sea Around Us, Fisheries Centre, UBC; and Vice-Chair, the FishBase Consortium

Maria Lourdes 'Deng' Palomares is in charge of issues related to FishBase (www.fishbase.org), a scientific database for the world's fishes and Coordinator SeaLifeBase for (www.sealifebase.org), a database patterned after FishBase for all marine organisms other than fish. Deng was appointed by the Board of the FishBase Information and Research Group (FIN, a Philippine NGO acting as the administrator of FishBase and SeaLifeBase) as Associate Scientific Director in September 2012. Originally from the Philippines, Deng obtained her Ph.D. from the Ecole Nationale Supérieure Agronomique de Toulouse (France) in 1991 and worked with the FishBase Project at the International Center for Living Aquatic Resources Management (Manila, Philippines) for 10 years before joining the Sea Around Us in 2001. Deng was the FishBase Consortium Vice-Chair in



2006, Chair Elect in 2007, and accepted another appointment as Vice-Chair in 2014. Deng is a marine biologist with an extensive background in software development, which was instrumental in her path towards fisheries science, trophic ecology and eventually biodiversity information systems.

Eric TAYLOR

Professor of Zoology, Director and Curator of Fishes, Beaty Museum of Biodiversity, UBC

Freshwater fishes represent a spectacular adaptive radiation; about 40% of all fishes (which constitute more than 50% of all vertebrates) are found in freshwater habitats which comprise only 0.8% of the Earth's surface area! I am a Professor in the Department of Zoology and my research focuses on understanding patterns of genetic variation within and between natural populations of fishes, the processes that promote and organize such variation, and their relevance to the origins and conservation of biodiversity. In particular, I am interested in population structure and the historical and contemporary processes that influence population structure, speciation and hybridization (both ecological and genetic mechanisms of divergence and persistence in the face of gene flow), and the implications of these processes to biodiversity conservation. We develop and apply techniques in molecular biology to address questions in the evolution and



ecology of natural populations. Molecular genetic (utilizing mitochondrial and microsatellite DNA markers, mtDNA and intron sequencing and RFLP analyses), morphological, and ecological, studies are conducted in the general fields of population genetics, molecular ecology and systematics, and conservation genetics and biodiversity. I am also the Director of the Beaty Biodiversity Museum (BBM), the curator of the Fish Collection at the BBM and a member of Biodiversity Research Centre at UBC. I also teach undergraduate courses in Honour's Research (Biology 447) and Diversity and Evolution of Fishes (Biology 465).

WELCOME ADDRESSES

Ladies and gentlemen,

It is my pleasure to open, on behalf of UBC, this Symposium, which I understand is the 12th in the 20 year existence of the FishBase Consortium, with its predecessors having been held in cities as diverse as Thessaloniki in Greece, Tervuren in Belgium, Qingdao in China and Vancouver in 2006. I hope that those of you who have been here in 2006 will appreciate all the changes that happened in the UBC campus, notably in the facility we are presently are which is now one of our gems.

UBC is a research university and in 1994, when its newly established Fisheries Centre acquired Dr. Daniel Pauly as a newly minted professor of fisheries, we knew that we would have in him a person who would concentrate on international fisheries with emphasis in the tropics. However, we didn't know that we would, through him, also acquire a stake in FishBase.

This is understandable because FishBase, at the time, was only a little fish biodiversity project in the Philippines competing against lots of little projects of this type, a small fish in a large pool. It is only in 1996 that FishBase went online and begun an ascent which is nothing if not extraordinary, regularly reaching over half a million unique users a month, who might get carpal tunnel syndrome from the 40-50 million times they click on of the multiple pages of FishBase every month.

Though FishBase was initially conceived for use by a few hundred fisheries managers in the tropics, the number of its users grew enormously as its content increased in species coverage and depth and now the majority of its users originate from North America, including Canada with 21% of the global usage, of which about 3% is from Vancouver mostly from UBC. At UBC, the major user of FishBase is the Fisheries Centre whose students and researchers all use it routinely; however, other students and researchers throughout UBC also use FishBase. Much of this use goes through the Canadian mirror site www.fishbase.ca, hosted at the UBC IT department, and one of 8 mirror sites throughout the world.

Thus, FishBase is used at UBC much more than most of the scientific journals we subscribe to. In recognition of this fact, I suggest that the FishBase Consortium enter with the UBC library in a dialog about ways it could collaborate with FishBase, such that some of the library holding related to fish would be available through FishBase, and a dedicated version of 'FishBase-at UBC' created to which the library could subscribe. If an arrangement of this sort can be negotiated, you may then turn to other universities in Canada and the USA to propose similar arrangements which could help address the perennial funding problem which, I am told, besets FishBase, as it does many of similar ventures, such as Wikipedia.

I make this suggestion because FishBase represents the best of scientific cooperation. It is international, with over 2,000 formal collaborators in essentially all countries of the world. It is run by a non-profit international consortium that is diverse and based in three continents. And it maintains and deepens a scientific tool that is of universal appeal, used in virtually every university of the world and everywhere else where people work on fish, from the fishing and processing industry to the governments of various countries and back to the tourism industry, not to speak of thousands of kids who used it for their homework. Also, it is an international product with a strong Canadian component. Indeed, I am told that the UBC fish collection that was then housed in the bowels of the Zoology Building, and now part of

WELCOME ADDRESSES

the Beaty Biodiversity Museum collection, is one of the first museum collections integrated into FishBase, through an agreement between our Professor Don McPhail, now retired, and Daniel Pauly. This gave FishBase the credibility to talk with curators of other collections in North America, thus giving FishBase in the mid-1990s a boost that it needed to get into the big league.

I hope that the collaboration with the UBC library, will give FishBase another similar boost, at least in North America, so that universities and libraries which make wide use of FishBase can do their share in the support of this wonderful tool, and deepen its coverage in the process.

I wish you good luck in your deliberations and good luck to the future of FishBase.

John W. HEPBURN

Vice President Research and International, University of British Columbia

John Hepburn was born in Hamilton, Ontario, and was educated at the University of Waterloo (BSc, 1976), University of Toronto (PhD, 1980), and University of California Berkeley (NATO Postdoctoral Fellow, 1980-82). He began his academic career back at the University of Waterloo, where he was appointed an Assistant Professor of Chemistry and Physics in 1982, and ultimately Chair of Chemistry in 1998. In 2001, he moved to the University of British Columbia as a Professor of Chemistry and Physics & Astronomy, and Head of Chemistry. He became Dean of Science in 2003, and Vice President, Research in 2005. The



international portfolio was added to John's list of responsibilities in August 2009. He has been a Fellow of the A.P. Sloan Foundation, a Foreign Research Fellow of the CNRS (France), and a Canada Council Killam Fellow. He has been awarded the Rutherford Medal and the Noranda Prize and is a Fellow of the Royal Society of Canada, the American Physical Society, and the Canadian Institute for Chemistry. In addition to his work at UBC, John Hepburn currently serves as a Board member for numerous organizations.

WELCOME ADDRESSES

Ted SCHMITT

Head, Technology Projects, Vulcan and Paul G. Allen Family Foundation

Ted Schmitt leads technology projects for philanthropic initiatives at Vulcan and the Paul Allen Family Foundation. Prior to joining Vulcan, Ted was a Senior Program Officer for the Computer Science and Telecommunications Board at the National Academies of Science, where he directed studies on topics ranging from disaster communications, healthcare IT, to broadband policy. He served as Technical Director at several technology start-ups in Germany, Sweden, and the United States, leading projects applying



technology for impact on a range of issues. He started his career in 1984 as a software engineer for IBM, earning patents and several technical achievement awards. Ted holds an MA in International Science and Technology Policy from George Washington University, a BS in Electrical Engineering, and a BA in German from Purdue University. He also studied at Universität Hamburg, Germany.

WELCOME ADDRESSES

I am very pleased to welcome all to the Twelfth Annual FishBase Symposium: *Big Old Data and Shiny new Insights: Using FishBase for Research* (FishBase 2014) being held at the Beaty Biodiversity Museum (BBM) at the University of British Columbia (UBC, Vancouver).

By way of introduction, the BBM is Vancouver's natural history museum and has been open since October of 2010. The BBM consists of more than two million biological specimens, from fossils to fishes, arranged in six major collections: the Spencer Entomology Collection, the UBC Fish Collection, the UBC Herbarium, the Cowan Tetrapod Collection, the Marine Invertebrate Collection, and the Fossil Collection (which is also a part of the Pacific Museum of the Earth at UBC). These collections (or about 99.9% of them) are housed in state-of-the-art archival units that are arranged in such as way as to provide access to the public in an engaging and educational manner to promote a better understanding of the importance of biodiversity and collections-based research.

The BBM has been very successful since its 2010 opening; we have welcomed over 100,000 visitors from around the world, including literally hundreds of school groups, hosted other symposia and scientific talks, held biodiversity-themed art exhibitions, and engaged in many aspects of biodiversity research.

The vision of the BBM is a world where biodiversity, and its importance to humans, is better understood, valued, and protected. We strive towards this vision by engaging in collections-based research, education, and public outreach.

As the director of the BBM, the curator of fishes, and a professor of zoology, I am particularly pleased that FishBase 2014 is being held at the BBM. First, I encourage any meeting that explores the wonderful world of the biology of fishes and helps us to protect them. Second, FishBase 2014 allows us to showcase the BBM and its tremendous legacy of biological collections from BC, Canada and the world. Finally (and please excuse the boast here), but it is great to have FishBase 2014 at the BBM. The importance of a globally accessible database on fishes that included access to biological collections for research and education was recognized very early on with a partnership between my colleagues Drs. Don McPhail (professor and curator emeritus) and Daniel Pauly who entered into a partnership in 1995 that resulted in the UBC Fish Collection being the **first** to be indexed and accessible through FishBase. This novel partnership grew to 40 collections in FishBase.

Finally, I want to thank our sponsors, the Consulate General of France in Vancouver via Mr Mathieu Leporini, The Nereus Program of the Fisheries Centre via Dr Yoshitaka Ota and The FishBase Information and Research Group via Dr Mary Ann Bimbao.

I also thank Dr. Deng Palomares who, despite my co-chairmanship of this meeting, actually did all the work! I also appreciate the invitation from Deng and Daniel to participate in the meeting, and Deng and I thank the team at the BBM for assisting with meeting logistics. I look forward to an interesting set of talks and discussions.

Eric B. (Rick) TAYLOR Professor of Zoology Director and Curator of Fishes Beaty Biodiversity Museum

SYMPOSIUM RATIONALE

Welcome and please note that I have no PowerPoint presentation – look mommy, no hands...!

One could argue that no symposium, i.e., 'drinking together', needs a rationale; drinking together needs none but then, I don't drink. It could also be argued that doing the 12^{th} of anything needs no rationale – you just do it because you have done it 11 times before. This is also not good. The <u>real</u> rationale is that we are constantly challenged to restate and reaffirm what is behind FishBase and how it can be enhanced and used to best effect by a wide range of people from all walks of life.

The original reason for FishBase was to provide key data for managing fisheries in developing countries in Africa, the Caribbean and the Pacific (ACP) countries, i.e., the former colonies of countries of the European Union, which initially funded FishBase. Its growth was extraordinarily rapid because of an emphasis on content, not design, and because it was opportunity driven, i.e., concentrated on encoding existing data sets. However, FishBase was soon found to be a useful source of data outside of the intended clients, e.g., diving resorts, the Dutch custom office, aquarium shops, and ultimately US high school students working on science projects – all attracted by the content of FishBase.

But <u>new</u> science based on the 'old data' in FishBase took a while to emerge. One major initiative in this will be presented to you by Rainer Froese – the use of FishBase to estimate prior distributions for parameters to be used in Bayesian stock assessments. In a sense, FishBase is now was initially designed for, but for developing <u>and</u> developed countries, which is neat.

This builds on a principle we noted earlier, that 'quantity leads to quality'. Thus, a set of growth parameters, for example is 'validated' if it is within a cloud of other such parameters, in doubt when not, whatever its source - *Nature* or the Tuvalu Department of Fisheries – which brings us to 'Big Science'.

The earliest examples of big science were astronomy, then geography and oceanography. I don't know which precise data are transferred in astronomy, but I know that major discoveries were made by Johannes Kepler and later Nicolaus Copernicus on the basis of painstaking observational data collected by Tycho Brahe by watching the Danish sky for decades with the naked eye. Similarly, Geography built on the knowledge encoded in early maps, which are ancient communication tools. Here knowledge could be accrued cumulatively; Geography was a big science from the onset.

Meteorology and physical oceanography built on this model. Thus, Matthew Maury of the US Navy traded local knowledge about currents, winds and depth soundings against maps generalizing the observations of hundreds of cooperating mariners in the North Atlantic. This established a pattern for these disciplines, which additionally, deal with easy-to-encode numerical observations.

SYMPOSIUM RATIONALE

But biology, before the advent of DNA sequences, did not seem to have 'encodable' knowledge outside of nomenclatural and distributional data. The literature seemed too disparate. What was required, thus, was a re-definition of all aspects of ichthyology in form of multiple choice and numeric fields. This is what allowed for scattered information on fishes to become encodable. This is what permits FishBase, via the power of relational databases, to contribute to science. Because doing science, to a large extent, is establishing relationships between things that were thought to be unrelated. This is FishBase!

Daniel PAULY

Principal Investigator, the Sea Around Us, Fisheries Centre and Professor of Zoology, University of British Columbia

Born in France and raised in Switzerland, Daniel Pauly studied in Germany, where he acquired a doctorate in fisheries biology in 1979, from the University of Kiel. He did his first intercontinental travel in 1971 (from Germany to Ghana for field work related to his Masters) and has since experienced a multitude of countries, cultures, and modes of exploiting aquatic ecosystems in Africa, Asia, Oceania and the Americas. This perspective allowed him to develop tools for managing data-sparse fisheries, as prevailed for example in the Philippines, where Dr. Pauly worked through the 1980s and early 1990s. In 1994, Dr. Pauly became a Professor at the University of British Columbia Fisheries Centre, and was its Director from 2003 to 2008. In 1999, Daniel Pauly founded, and since leads, a large research project devoted to identifying and



quantifying global fisheries trends, funded by the Pew Charitable Trusts and called The Sea Around Us after Rachel Carson's 1951 bestselling book. Daniel Pauly is also co-founder of FishBase (www.fishbase.org), the online encyclopedia of more than 30,000 fish species, and he has helped develop the widely-used Ecopath modeling software. He is the author or co-author of more than 500 scientific and other articles, books and book chapters on fish, fisheries and related topics. Two of news books, reflecting his current interests were published in 2010: "Five Easy Pieces: Reporting on the Global Impact of Fisheries" and "Gasping Fish and Panting Squids: Oxygen, Temperature and the Growth of Water-Breathing Animals".

From data to best available knowledge, Froese, R.

FROM DATA TO BEST AVAILABLE KNOWLEDGE: RECENT DEVELOPMENTS IN FISHBASE 1

Rainer FROESE, GEOMAR, Kiel, Germany; rfroese@geomar.de

In most fields, the number of annually published studies far exceeds the ability of specialists to absorb or even read them. Over the past 24 years, FishBase has selected studies with key information on growth, maturity, mortality, reproduction and diet of fishes and has encoded these data in a standardized form. Yet, this leads to four questions: (1) For a species with many studies on a topic, how can this information be best summarized? (2) For a species with only one available study, how representative is it? (3) For a species with no dedicated study, how can information from related species be used? (4) How can existing information inform a new study? The answer to all of these questions is provided by Bayesian hierarchical inference, where prior and related knowledge is combined with the analysis of new data to provide posterior "best" knowledge with indication of uncertainty. In this example, a certain piece of knowledge, which was available for only a few thousand species, is spread to all 32,000 species of fishes in FishBase. This approach will be expanded stepwise, with the goal to have an estimate of resilience for all fish species in about two years from now.

¹ Cite as: Froese, R. 2014. From data to best available knowledge: new developments in FishBase, p. 13-18. In: Palomares, MLD, Taylor, E, Pauly, D (eds.), 12th FishBase Symposium, Big Old Data and Shiny New Insights: Using FishBase for Research. September 8, 2014, Beaty Museum of Biodiversity, University of British Columbia, Vancouver, Canada. A report prepared by the *Sea Around Us* to the Paul G Allen Family Foundation and the Pew Charitable Trusts.

From data to best available knowledge, Froese, R.

From Data to Best Available Knowledge New Developments in FishBase

Rainer Froese, GEOMAR, rfroese@geomar.de 12th FishBase Symposium Big Old Data and Shiny New Insights: Using FishBase for Research Beaty Museum of Biodiversity, UBC, Vancouver, 09.09.2014

Overview

- Data in FishBase as of August 2014
- From Data to Insights
- Example of Qualifying, Summarizing and Spreading Existing Knowledge
- The Most Important Number
- · Ongoing Research Towards that Number
- Discussion



Data in FishBase

Cyclopterus lumput Linnaeus, 1758 Lumpfish no:





Tour AU bene II

The large two margines proceed and inside on the large more than the second sec

Clessification / Names

Artisepterygi (ozy-fasod foliwi) > Songanillanen (Scorgiordidor and Babeado) > Cycloprodor (Lampfalov) Bywalagy: Cycloproto: Genk, tybia = sond + Genk, parae - In Gel (101), nare en anther Linnen. Commun marine (Synogania) (Calange of False (2011), p. 59) (118) (Cal.

lovienment / Climate / Range

Marine, burtle gologie, noise-dramon (Ref. 2120), digits cargo 0 / 800 to (Ref. 2000), anody 20 / 100 to (Ref. 2001). Price, RCN - 5220, RCW - 405

Non / Weight / Age Schweig: 3_1 / Jongs Tr Tool

Second 12, 1994 (1995) (1994) Max length (1) from 31 matchesined (Haf (1993), 12 tran 6, (Second particular patholes beight 17 kg (Hef (1971) mar patholes might 17 kg max, reported agr 13 year (Hef (1977)

short description

Density spaces (1948); I = 0. Theorem with state (1948); I = 11, does approximate the characteristic space in the property of the property of

Revenues Arbeite: Nuesees, Bachesi Bey no Jayan Bay and Labacher at Canada in New Arser in USA, anyly in Changanal, Bay in USA, and Baranda. Eastern Arbeite; Baranta San, Jurian and Genedante Spain (Bar. 1971).

String University infer these a subscript the light in a forward provided by the subscript of the subscri

Available Data


More information				
Construm TAO areas	Common maters	Aprilian	References	Collaboratory Pictures
Economia	Marghaliana	Longth-wright	Aquantinan perilin	Trange
Occasion in the	Preslatura	Longth Jength	Strang.	Nonada 1
Setembertown	Distantinelingy	Length-frequences	Genetica	Caputters
Stocks	Reproducting	Morphonetrics	Allely frequences	Speed
Earlingy	Manusity.	Morphology	Hermhibty	Swan type
Diet	Newwintena	Larvae	Discases.	Gill anne
Food Junea	Fecundaty	Larval dynamics	Processing	Chalatha
Food consequences	Nage.	Rezument	Many postynnism	Domas.
Ratios.	Egg development	Abundance	Victor	

From data to best available knowledge, Froese, R.

Data in FishBase

Available Data for Growth





From Data to Insights

FishBase has compiled thousands of studies on growth, maturity, reproduction, diet, etc

- · How can the information be summarized?
- How good is a single study?
- · How can new studies be informed?
- How can best estimates for species without studies be derived?

From Data to Insights

- Assemble all relevant facts, with probability distributions
- Establish their correlations, with probability distributions
- Select suitable models to explain data and predict key parameters
- Let the computer test all possible combinations and select those with highest overall probability

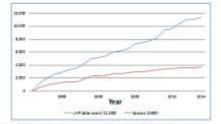


Bayesian Inference in a Nutshell

- Prior: express existing knowledge (textbook, common sense, logic, best guess, previous studies) with a central value (such as a mean) and a distribution around it (such as a normal distribution and a standard deviation).
- Likelihood function: analyze new data, get the mean and distribution
- Posterior: Combine prior and likelihood into a new, intermediate mean and distribution

From data to best available knowledge, Froese, R.

Accumulation of LWR and species with LWR



- 3,600 species have LWR; 28,400 do not
- · 284 families do not have a single LWR
- · Search for refs showed this as a knowledge gap

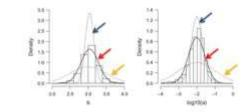
Length Weight Relationships



A Bayesian approach for estimating length-weight relationships in fishes By B. From², J. T. Torson² and B. B. Beyes Jr²

GDDEAB Robinity Genera for Down Research, Kol, Germany, Yinferay, Berwara, Andyna and Minaissing Distant-Turbures Delevan Internet Control. Neuronal Desity Educate Interact. National Onease and Attinuation: Adultant Animum, Windowski, 69(1): 154–150, 653. Adv. Hol. 2020; Lin Battin, Lagune, Dilagunese.

LWR Across All Studies



Weighted distribution of parameters & and log10(a) in 5150 studies for 1821 species.

____ from mean and standard deviation of the data

____ from overall priors derived from the literature

____ predictive posterior distribution

Body shape priors

- Eel-like (1,700 species)
- Elongated (7,300 species)
- Fusiform (7,100 species)
- Short and /or deep (2,600 species)

- Other (700 species; e.g., seahorses)



Budy shape	Mana Jugi Para	SD Inpatiet	Gross mean	95% range	Mean	sD #	Rear Lange	٠
evi-like	-3.44	0.175	0.00102	0.000464 0.00224	3.66	0.0095	3.88-3.24	362
abingsted.	-2.43	0.171	14.002.09	0.00130 - 0.00642	3.12	0.0990	294-330	712
the first a	-2.95	0.173	0.0112	0.00714-0.0245	3.08	0.0857	3.87-3.21	3479
quit A trule	-1.78	0.175	6.0200	0.0182-0.0218	3.01	0.0105	2.83-3.19	796
all.	-2.08	0.111	0.0100	0.00244-0.0411	2.04	0.119	2.81-3.27	3134

LWR Priors

Weighted means and standard deviations of parameters **a** and **b** from 5150 studies for 1821 species of fishes, by body shape. Geom. mean = geometric mean and 95% range includes about 95% of observations.

LWR for all species Example: Cyclopterus lumpus

Batinsates of some properties based on models



From data to best available knowledge, Froese, R.

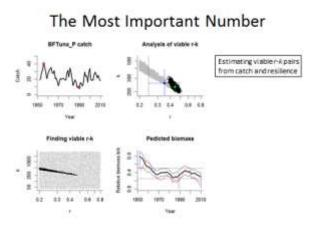
Self-Learning Database

The Most Important Number

- · When Daniel and Rainer first discussed about FishBase, they envisioned an artificial intelligence system
- · Some years (decades) later, we are getting there:

the addition of LWRs for 16 species improved LWR quality for over 400 species

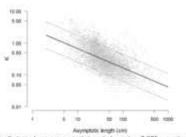
- rmax maximum intrinsic rate of population increase Determines:
 - productivity (Fmu)
 - population recovery time
 - resilience
 - vulnerability



The Most Important Number


rmax is highly correlated with age at maturity / generation time body size natural mortality somatic growth rate metabolism/temperature life style / activity

Ongoing Research




Growth parameter if plotted over asymptotic length, based on 7,275 growth studies for 1,863 species, with the bold line representing the mean for demensal subtropical species and with dashed lines indicating the 95% high density interval. Note that these lines would shift upward for tropical species and downward for temperate and cold species, with the same slope.

Ongoing Research

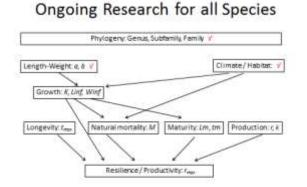


Box plots of growth parameter A for different environmental temperatures, based on 7,275 growth studies for 1,863 species. The width of the boxes is proportional to the square root of the number of observations.

From data to best available knowledge, Froese, R.



Box plots of growth parameter K for different habitat uses, based on 7,275 growth studies for 3,865 species. The width of the boxes is proportional to the square root of the number of observations.



Resilience for all species, to be replaced by rmax with confidence limits

Batinsates of some properties based on models
Phylogenetic diversity index (Ref. 82903) PD ₈₀ = 1.0000 [Uniqueness, from 0.5 = faw to 2.0 = high].
Boyusian length-weight: a=0.02344 (0.00088 - 0.04188), b=8.62 (2.76 + 3.25), based on LWR estimates for this Subferdy-body shape (Ref. $95(47)$).
Trophy Land (Ref. 1977) 3.9 (0.1 se: Based on dat statues.
Resilience (Ref. 69278): Low, minimum population doubling time 4.5 - 14 years (K=0.12; tm=3.5; tmax=13; Fec=100.000)
Vulnet during (Ref. 11117): High vulnerability (67 of 300)
Price category (Ref. 80786). Low

Rainer Froese is senior scientist at the GEOMAR Helmholtz Centre for Ocean Research in Kiel, Germany. Together with Daniel Pauly he 'invented' FishBase (www.fishbase.org) and since 1990 he is FishBase Project Leader and Coordinator. FishBase is the most widely used biological information system with over half a million visitors per month. Froese is author of over 100 scientific publications with over 2,000 citations in the primary literature. His research interests range from fish biology, population dynamics, aquatic biodiversity and biogeography to improved fisheries management. He was also a founding member of Species 2000, an initiative to compile scientific names of all organisms on Earth, and of the Ocean Biogeographic Information System (OBIS), the information component of the Census of Marine Life program. In addition to FishBase, Froese coordinates the AquaMaps project, which has created the first global atlas of the living ocean (www.aquamaps.org). This 'largest-ever' atlas is now in its third edition, with digital distribution maps for over 17,000 species, including all marine mammals, about half of all marine fishes and several thousand invertebrates such as cephalopods or crustaceans. The atlas shows which of these species occur at any given spot in the Oceans, and also where these species may occur by 2100, given predicted climate change. Froese is fisheries biologist by training and has published numerous papers documenting the worrisome state of global and European fish stocks. Currently he is working on innovative methods to estimate the status of fish stocks for which only limited data are available, i.e., the majority of European as well as global fish stocks. More information and a full list of publications are available on Froese's personal page at http://www.fishbase.de/rfroese.



Catalog of Fishes, Eschmeyer, W.

CATALOG OF FISHES: THE GLOBAL NOMENCLATOR AND TAXONOMIC AUTHORITY FOR FISHES²

William N. ESCHMEYER

c/o California Academy of Science, Institute for Biodiversity Science and Sustainability, Ichthyology, Golden Gate Park, San Francisco, CA 94118; <u>b.eschmeyer@calacademy.org</u>

The Catalog of Fishes database (http://research.calacademy.org/ichthyology/catalog) is the nomenclator for fishes, recording their original names, type information and nomenclature issues from the original descriptions of genera and species. It is also the global taxonomic authority file as it gives the current valid name for all original names. It records the intermediary name and taxon assessments and statuses from the primary taxonomic literature since it started in the mid-1980s. It has been maintained for 30 years and includes information on about 55,000 available species and 11,000 genera. About 33,500 species are valid.

New species are being described at an average rate of one species per day for the past 20 years (17 years if only valid species are retained) with a noticeable acceleration at the turn of the millennium (ca. 385/year in the period [1999-2013] against ca. 285/year [1984-1998]). More freshwater species than marine are described constantly since 1955 (between min. 56% in 1984 and max. 65% in 2013 in the past 30 years [1984-2013]). More recently, the list of family names was compiled, and the status of the current list will be presented. The Catalog of Fishes and FishBase share a long history of collaboration since the mid-1990s, and are still cross-checking and synchronizing their data entries. In a way the benefits of the well-known double-entry procedure for database quality control has been rediscovered on the ground. Anyhow, a number of problems regularly emerged from that collaboration, recurrent issues that are undermining rapid progress in data sharing in biodiversity informatics, such as the proper data re-use and citation from third parties in aggregators, and discrepancies between two databases due to different goals and uses, database structure, update frequency, etc. In addition to names, a number of other datasets were collated with the help of a number of ichthyologist colleagues: references, journals, fish collections, and webpage browsing tools were developed to navigate in the classification and to check taxon statistics at one glance. As a recommendation, when colleagues cite fish numbers (total or per family or genus or else), they should rather refer to the Catalog of Fishes that is the most updated, and not anymore to J.S. Nelson's Fishes of the World: since the latest edition in 2006, ca. 3,300 valid spp. were described (10% of all valid species!) in 229 families (41%) in 1,050 genera (21%).

² Cite as: Eschmeyer, W. 2014. Catalog of fishes: the global nomenclator and taxonomic authority for fishes, p. 19-23. In: Palomares, MLD, Taylor, E, Pauly, D (eds.), 12th FishBase Symposium, Big Old Data and Shiny New Insights: Using FishBase for Research. September 8, 2014, Beaty Museum of Biodiversity, University of British Columbia, Vancouver, Canada. A report prepared by the *Sea Around Us* to the Paul G Allen Family Foundation and the Pew Charitable Trusts.

Catalog of Fishes, Eschmeyer, W.

Catalog of Fishes

Bill Eschmeyer Curator Emeritus Department of Ichthyology California Academy of Sciences Catalog of Fishes Project

weschmeyer@calacademy.org

After 1990 What Happened

More workers
Scube, then rebreathers
Newtechniques (submersibles, etc.)
More survey work/conservation
Molecular studies/bar coding/gen bank
Better communication (literature, types, etc.)
Xerox machines, then scanners, pdfs
Team approach
Digital photography
Species concepts changed some
Catalog of Fishes/FishBase
Online Iterature
More journals
More exploration (esp. freshwater)
Difficulty collecting (due to restrictions)

In the Beginning (Circa 1965-1970)

No PCs No Google No internet No email No databases No databases No scanners No Xerox machines No Word processers No gps No trees

15 year later (ca 1985)

- PCs (slow)
- · Copy machines
- · Database software (primitive)

"My 10-year project"

All genera and species of fishes, all original descriptions, location of types, etc., in a database.

Species per Author (Top 9)

Author	Valid	Syn.	Undoc.	Total	% valid
Bleeker	820	784	324	1928	43
Valenciennes	880	958	231	5850	36
Günther	919	582	153	1634	55
Fowler	572	692	181	5448	40
Jordan	687	543	107	1367	81
Boulenger	709	300	38	1134	70
Cuvier	419	513	126	1067	40
Steindachner	630	298	210	1029	62
Regan	598	281	87	904	- 10

Rhinopias argoliba





Catalog of Fishes, Eschmeyer, W.

Where are the new species?

· A. Few new Taxa:

- + North America freshwater.
- · Europe freshwater.
- + Most of Australia.
- North Pacific, most of Atlantic.
- · Antarctica (shallow).
- · Shallowreefs.
- · Africa freshwaters (except Rift Lakes).
- · Mediterranean, Red Sea, Caribbean Sea, Arctic
- ILarge species, pelagic species, commercial species).

"It is now difficult to find new shallow water reef species" (J. E. Randall)

"There are many new deep reef species but few new genera" (R. Pyle)

Where are the new species?

B. Most New Taxa

- South America freshwater
- Asia freshwater
- Indonesia freshwater
- Indian Ocean SW. Pacific .
- 14.2 Certain deep-sea depths
- . Deep reefs
- . African Rift lakes, Congo basin
- · Specialized habitats: seamounts, rises, deep rocky areas
- (Smallfishes)

SPECIES AND SUBSPECIES VS. TIME (ROUNDED AVERAGES)

Period	Species	Subsp.	% Subsp.	Total
1950-59	166	26	13,4	192
1960-69	179	19	9.4	198
1970-79	196	22	10.2	219
1980-89	269	14	5.0	282
1990-99	253	5	2.0	258
2000-08	399	4	1.0	403

· Total taza per year increased over the last 50 years

· Use of subspecies in fishes has declined substantially

Conclusions

Species/subspecies

- Decline in new subspecies from about 20% to 1%.
- · Average per year max about 350-400
- % valid/described about 50% valid as species, now about 90+ percent
- Describers about 50 until late 1800s, great increase since 1950 Molecular – few new species taxa so far, useful for relationships/higher categories

- · Estimates: 2000. Maximum, 25000 valid (too low).
- HOW MANY VALID 32,400 (now); 40,000 by 2050



Catalog of Fishes - 1990

Catalog of Fishes - 1998 One of Three



Catalog of Fishes, Eschmeyer, W.

Marine Fish Diversity

Barrier and a second se

Marine fish diversity: history of knowledge and discovery (Pisces)

WELLAM N. ESCIDIEVEN^{1,1}, ROBALD PERCEP¹, SON D. PONO⁷ & DENNE A. POLACE⁷ Charles werter, Children Joshen, O'Conen, Der Peneten, Children, Uta Mott and Branch Alemana Honain Jahanna (Wannel Humorik Humorik, Polaci, Uta A. 2004). Bond - strohogogiadinadoryce Felderala Zakalina Jahan do Utachanh. Investment 1. WAT Hand (Stadight Dennet, Bend). And de Pela Genes de de Children Activity, Olivens: Bel Peneters: Children at Utal WIII Fand, Stegglinninsky org WO. Ben UL Stylen Hand and Alfred Fand, denne Bellerin it Children at Anales Fand, wortherpela Jahanian org

Number of Species

Year	Mow species.
1945	24
2996	5.84
1987	201
1998	30
1999	28
2000	30
2001	++
3992	29
2002	363
2994	411
2005	46
2006	39
2017	410
3994	32
2008	240
3105	38
2011	341
2012	403
2010	41
2234	24
Total	100

Citing the Catalog of Fishes

Eachnreyer, V/ N, (ed), CATALOG OF PISHES: GENERA, SPECIES, REFERENCES. Internetional control of the second second second the second and the second accessed and memb 2016. (This section that a cold a 12 to Eachnreys)]

Fricks, R. (HC), REFERENCES, Concernment concerners, and investigation of the Section of the Section of Automatical Section (Section of Section (Section (Section of Section (Section (Section (Section (Secti

van der Laan, R., Eschmeiser, W.N., Friche, R. Fallel, Y-GROUP Names Eindhorte version accessed die mein 2014.

From R. & Eachmayer, VV. N. JOURNALS

one research management in the Catego including subjection information and (\$5% numbers)

From R. & Exchanger, VI N. GUIDE TO FIRM COLLECTIONS.

Collimated antibility in the present of the present approaches and by courty, include type callings and methods and and all and even approaches and appro

Eachtrayer, VI.N. & Fong, J.D. SPECIE'S BY FLMILWAUBFLMILY.

Exception of the second sec

Search Results from the Catalog of Fishes

Select the database to search: OENERA SPECIES REFERENCES

Include unavailable names Comments: <u>William Escimevan</u> Species (har contain: abiferbria: (not including unavailable names) [1] records

albilimbria, Soerpaena Evernann (B. W.) & Marsh (M. C.) 1000-275, Fig. 82 (Bulletin of the U. S. Fak Commission V. 20 girl 1) for 11000 mit. <u>141000</u> (2011 Cultures Laborate Southwested Cultures to the Cultures Laborate Southwested (USMM 49532, Viaid as Soorpaena abfindme Evernann & Marsh 1000 — (Eachnrayer 1955) 115 (with 1997) 1100 (110

Yable J. Species of Fisher by Family/Subfamily

Elans Onler			
Family Sublawly	Avoilable	Walid	Late Ten Years
Annual Statements		_	
Hunnabe	87	- 73	11
Muterration	- 20	28	
Eptatrotytas	28	-47	11
Cephalaipidomitile			
Patrice a solution was (
Fetromszerődee	115	142	
Februmyzorthiae	16	37	
Gaztininae	15	1.1	
Mordacimae		- 1	
Barristharathi			
Hadard Street as			
Hermanofistaw	30		
Chlanythinshemidae	+	- 1	
Sector Department of the sector of the secto			
Heterodovtidae	19		1
Counter and a state of the second			1
Phinebidovtollee	5\$5	1.3	1
Parattyhidae	10		
Brachaetundae		2	
Overtoiobitae	17	2 83	

Genera Results from the Catalog of Fishes

Select the database to search:

DENERA SPECIES REFERENCES

Include unavailable names Comments: William Exchanges

General that contain acorpaenal (not including unavailable names) [31] records

Buflehthys (subgenus of Synanohia) Sikairson (W.) 1835-266 (ref. 4203) Maso. Scorpsens horists Unnables 1765. Type by subtequent estignation. Noto: 181. where: Sudosthyp is a magnet for Synanchia – Excas laree Eacherway & Brans Res 1912-343 (ref. 1011). Helpiscat by Minjachthyre Agassis 1846. Type designated by Blauk. 1822-277 (ref. 42010). dispositional by Annotake Bloch & Schweider 1901. – (Eacherway: & Brans-Res 1973-343, Blauk, Catel, Machyria 2001: 264 (ref. 2001). Current status: Byrnorym of Synancese Bloch & Schneider 1901. Synanceidae Synanceinae.

Synahoumiae. Centrogenys Richardson [J.] 1842;1581-120 [rsf. <u>17145</u> Fern. Centropristics occeptionoldes Curvier 1926 in Scoppens unglenois Carly & Gelmand 1924). Type by monotypy: Orginal not examined. The correct political of the tamoy is Centropenytead - Valid as Centrogenyte Richardson 1942 - (Montauk: in Manufa et al. 1984-174 [rsf. [HLT] Paston et al. 1980-490 [rsf. <u>17445</u>] Lee & Trank: 1999-413 [rsf. <u>14207</u>]. Giri 1999-2549 [rsf. <u>14217</u>] Paston et al. 1980-490 [rsf. <u>17445</u>]. Lee & Trank: 1999-413 [rsf. <u>14207</u>]. Giri 1999-2549 [rsf. <u>14217</u>] Hosea 2000; 1038 [rsf. <u>17458</u>]. Current status: Valid as Destrogenyte Richardson 1942. Centrogenyte Richardson.

Catalog of Fishes, Eschmeyer, W.

References Results from the Catalog of Fishes

Select the database to search: GENERA SPECIES REFERENCES

Include unavailable names Comments: <u>William Excitments</u> References that contain: 33222 [1] records

Andrews, J. R. H. 2012 (June) (ref. 33222) The East Coast of the North Island-acologica collections of the Endeavour voyage. Journal of the Royal Scolety of New Zealand v. 42 (no. 2), 135-144.



In the early years, my research was in traditional taxonomy - revisions and new taxa primarily of scorpionfishes, stonefishes and their allies. These revisions continued while I spent about 8 years in administration, ending as Director of Research. In the early 1980s, I decided to "organize the information of ichthyology" as I called it. The importance can be summarized in that I did a "little bit of every ichthyologist's research" - tracking down nearly all original descriptions, building a database of all available names in fishes, going to many collections gathering information on types, solving nomenclatural issues and assisting ichthyologists with inquiries. The first volume of the Catalog of Fishes, treating the genera, was published in 1990. This was followed in 1998 by publication of all genera, species, and original literature. Regular online editions have been posted continuously. New species in 2008 numbered over 500. Into the early 1900s, the number of authors describing new species in a year was about 50; now hundreds of enthusiastic workers per year have the experience of describing new fish taxa and contributing to our knowledge of fishes. It is an interesting time for us all, and I look forward to receiving pdfs weekly. My health is good, and I am as enthusiastic as ever to continue the Catalog of Fishes project.



New classification of bony fishes, Bailly, N. et al.

NEW CLASSIFICATION OF BONY FISHES IN FISHBASE?³

- Nicolas BAILLY, WorldFish–FIN/ABIO, c/o IRRI, Khush Hall, College, 4031 Laguna, Philippines; n.bailly@cgiar.org
- R.-R. Betancur, National Museum of Natural History, Department of Vertebrate Zoology, Smithsonian Institution, PO Box 37012, MRC 159, Washington, DC 20013-7012, USA
- E. Wiley, Kansas University, Department of Ecology & Evolutionary Biology, 2041 Haworth Hall, 1200 Sunnyside Avenue, Lawrence, Kansas 66045, USA
- M. Miya, Natural History Museum & Institute, Graduate School, Chiba University, 955-2 Aoba-cho, Chuo-ku, Chiba 260-8682, Japan
- G. Lecointre, Muséum National d'Histoire Naturelle, Département Systématique et Évolution, CP39, 57 rue Cuvier, 75231 Paris cedex 05, France
- G. Ortí, The George Washington University, Columbian College of Arts & Sciences, Department of Biological Sciences, 2023 G St. NW, Washington DC, 20052, USA

Since its creation in 1990, FishBase, a global Biodiversity Information System on all finfishes of the World (ca. 33,000 species) has used a mix of the classifications from the four editions of J.S. Nelson's Fishes of the World (FoW 1976, 1984, 1994, 2006) and the intermediary improvements endorsed by W.N. Eschmeyer's in the regular updates of his Catalog of Fishes (CofF). For a longer time, the irresolution of the Acanthomorpha clade was described by G. Nelson (1989) as "the bush at the top of the teleostean tree". Indeed the Perciformes, the most speciose order of that clade (a third of all finfishes), was known to be polyphyletic as early as the 1930s. Although a number of suborders were well defined, their interrelationships were not established even with the starting molecular phylogenetic methods in the 1980s: depending on the gene and taxonomic sampling, the results were contradictory. More recently, the Scorpaeniformes were clearly dismantled by such studies, but in 2006, J.S. Nelson did not endorse the changes yet because he correctly pointed out that without the resolution of Perciformes, new definition!

In 2010, Wiley and Johnson published a new classification of the Teleostei on the basis of evidenced and published morpho-anatomical synapomorphies, addressing J.S. Nelson's issue. In 2013, Betancur-R. et al. published a new phylogeny of the Osteichthyes (bony fishes) on the basis of 21 molecular markers (one mitochondrial and 20 nuclear genes) for 1,410 bony fish taxa from 1,093 genera in 369 families, and all traditionally 49 recognized orders. Besides the resolution of new clades, this analysis confirmed many proposals by Wiley and second Johnson. iteration published the А was on web (www.deepfin.org/Classification_v2.htm) with 1,591 bony fish taxa in total incl. additional 165 genera (total 1,258 over ca. 4,900 valid ones) and 25 families (total 394 over ca. 520 valid ones), taking into account the results of Near et al. (2013) and remarks from other colleagues. The combination of the extensive sampling in genes and taxonomy correlated with the morpho-anatomic synapomorphies makes the classification based on this phylogeny

³ Cite as: Bailly, N., Betancur, R.R., Wiley, E., Miya, M., Lecointre, G., Orti, G. 2014. New classification of bony fishes in FishBase?, p. 24-30. In: Palomares, MLD, Taylor, E, Pauly, D (eds.), 12th FishBase Symposium, Big Old Data and Shiny New Insights: Using FishBase for Research. September 8, 2014, Beaty Museum of Biodiversity, University of British Columbia, Vancouver, Canada. A report prepared by the *Sea Around Us* to the Paul G Allen Family Foundation and the Pew Charitable Trusts.

New classification of bony fishes, Bailly, N. et al.

an important milestone in Ichthyology that should be endorsed by many global initiatives and information systems around the world.

FishBase helped to cross-checked the classifications in CofF, FoW2006, and FishBase, and for nomenclature issues: discrepancies are available in a downloadable MS-Excel file in the DeepFin webpage, as well as the list of families not yet examined with a call to ichthyologist colleagues to provide with tissues or already published results that would have been overlooked. On the web, the DeepFin classification webpage and the FishBase family summary pages are already cross-linked.

Can FishBase endorse that new classification at that point? As far as possible, we would like that other initiatives move as well in a short time-span to avoid the confusion for users. Indeed, some intermediary ranks established by that classification are still debatable (and debated!). But the orders and families that are confirmed or newly established will be without doubt the framework for further research in the next 50 years just like the revolutionary classification of Greenwood et al. (1966) has been up to now. As FishBase and CofF do not use the intermediary ranks, the changes incurred should not be a complicated task, but certainly tedious. However, the 9 series strongly supported in Percomorpha could be included because they will help to clarify the overall biological, ecological, biogeographical, exploitation and conservation understanding of that clade using information stored in FishBase. Another novelty is the elevation of polypters at Class rank. Incidentally, the international community through the Catalogue of Life is currently addressing the issues raised at that taxonomic Class level where FoW and CofF were different (6 classes in CofF that were subclasses in FoW): if the DeepFin classification is endorsed as such then amphibians, birds, mammals cannot be classes, which might be a change hardly acceptable by the rest of the society, at least not without a long educational process. Solutions are under study.

Such a classification must be the result of an international collaborative work, just like is FishBase. It is also important that the interoperability between global (CofF, FishBase, ASFIS, CoL, Fish-BoL, IUCN, CITES, WoRMS, FADA, EoL, ...), regional (ITIS, ERMS, FaEU, STEP, ...), and national (ALA, CaRMS, INPN, ...) initiatives is conserved for the convenience of users of one finfish classification. It must not prevent that alternative classifications are confronted within the taxonomic ichthyology community as its scientific work. Such a classification could also be seen as a recognized consensus and a management hierarchy helpful to manage knowledge about finfish. Already a third iteration is planned before the summer so the oral presentation will be based on the new results.

New classification of bony fishes, Bailly, N. et al.



Integrate the DeepFin classification in FishBase? Challenges

Eital STweet

- Socio-psychological:
- Resistance to changes, even when well documented (remember Grenwood et al. 1966)
- Competition, recognition, career ...

Material and method (v1 & v3)

- DNA sequence data for 21 molecular markers (one mitochondrial and 20 nuclear genes)
- 1410 bony fish species (5%) 1596 (4%)
- 1093 genera (22%)
- 369 families (75%) 394 (79%)
- 49 orders (100%) 67 (100%)
- Names up family level checked against CofF
- Names above from Wiley & Johnson 2010 Wiley, E.O., and G.D. Johnson. 2010. A teleost classification based on monophyletic groups, p. 123-182. In: Origin and Phylogenetic Interrelationships of Teleosts. J. S. Nelson, H. P. Schultze, and M. V. H. Wilson (eds.). Verlag Dr. Friedrich Pfeil, München, Germany.

Integrate the DeepFin classification in FishBase? Challenges

- Technical:
- Reassign species though genera and families, included those missing in the analysis
- Multiclassifications?

New classification of bony fishes in FishBase?

08 September 2014 Beaty Museum of Biodiversity University of British Columbia, Vancouver, Canada

N. Bailly, WorldFish and FIN, Los Banos, Philippines n.bailly@cgiar.org R. Betancur-R., NMNH, Washington DC, USA E. Wiley, Kansas Univ., Lawrence, Kansas, USA M. Miya, NHM, Chiba University, Chuo-ku, Japan G. Lecointre, MNHN, Paris, France G. Ortí, G. Washington Univ., Washington DC, USA

Version 3, 30th July 2014

Version 2 (27 Nov. 2013) and 3 on the web



Behaviour R. R., E. Wiley, N. Basty, M. Miya, D. Lecumber, and D. Orti. 2014. Physiogenetic Classification at Bony Fishes - cression 3. inter-level despite tro/Classification, (Crime

Benerger R., H., H.E. Braughten, E.O. Wiley, K. Casperter, J.A. Lopic, C. U. N.I. Helmatt, D. Anda, M. Barnangao, J. Custeri, F. Zhang, Y. Baan, M. Campbell, T. Rever, J.A. Balantena, G. La, T. Garnes, G. Annia & G. Cel, 2013. The tree of the and a new conservation of the reverse transformed transformed from the structure of the server.

Description trank d responses.

Episotetised with complete classification incharter <u>proporties phytogens</u> used as taxes for classification (from remain 2, needs to be updated to reflect the schemb classification entered; <u>schember</u> table all reage groups.

New classification of bony fishes, Bailly, N. et al.

Integrate the DeepFin classification in FishBase? Challenges

· Importance to keep interoperability between

Global (CofF, Fow, FishBase, ASFIS, CoL, Fish-

BoL, IUCN, CITES, WORMS, FADA, EoL, ...);

Regional (ITIS, ERMS, FaEU, STEP, ...), and

National (ALA, CaRMS, INPN, ...)...

Integrate the DeepFin classification in FishBase? Challenges

- · Users:
- · Avoid confusion in the front-end for end-users
- · Keeping a back-end dedicated to specialists.

What changes are we talking about?

- Two frameworks of reading: What matters for CofF and FB: The main level point of view: (Kingdom, Phylum,) Class, Order, Family, Genus, Species
- All intermediary ranks What is reported in CofF and DF: (Almost) all phylogenetic nodes with given intermediary ranks

20 ranks in DF classification

Networking:

information systems:

Section Subsection Division Subdivision Series Superorder Order Suborder Infraorder Family

Pholidichthyiformes with Cichlidiformes?



Copyright @ Jensen, Johnny

Copyright @ Fürderer, Heike

What changes are we talking about? Families "new" 17 (6 really new) 168 spp. + ca. 18 = ca. 200 spp (0.6%)

Bembropidae	(SF)	Scorpaenichthyidae
Botiidae	(SF)	Diplophidae
Congrogadidae	(SF)	Horabagridae
Gaidropsaridae	(SF)	Jordaniidae
Girellidae	(SF)	Sinipercidae
Niphonidae	(Tribe)	Sudidae
Paralichthodidae	(SF)	
Poecilopsettidae	(SF)	
Rhombosoleidae	(SF)	
Steindachneriidae	(SF)	
Zaniolepididae	(SF)	

New classification of bony fishes, Bailly, N. et al.

What changes are we talking about? Families "lost" 19 (124 spp 0.4%)

Centracanthidae	Sparidae	Comephoridae	Cottidae
Phractolaemidae	Kneriidae	Cottocomephoridae	Cottidae
Scaridae	Labridae	Hemitripteridae	Agonidae
Caesionidae	Lutjanidae	Latidae	Centropomidae
Abyssocottidae	Cottidae	Microdesmidae	Gobiidae
Achiropsettidae	Rhombosoleidae	Olyridae	Bagridae
Anotopteridae	Alepisauridae	Omosudidae	Alepisauridae
Arapaimidae	Osteoglossidae	Perciliidae	Percichthyidae
Bathylutichthyidae	Psychrolutidae	Scomberesocidae	Belonidae
		Sundasalangidae	Clupeidae

What changes are we talking about?

- 36 families affected over 502 7% → 496 (330 spp. 1%)
- Number of non-monophyletic families: 41 in version 2 30 in version 3

What changes are we talking about? Orders "new"

 Previously as suborders of Perciformes: 9 Acanthuriformes Anabantiformes Blenniiformes Gobiiformes Istiophoriformes (as Xiphioidei) Kurtiformes Labriformes Pholidichthyiformes Scombriformes

Non-monophyletic families: issues to be solved 30 (1258 spp 4%)

Acropomatidae	Macrouridae	
Agonidae	Nototheniidae	
Alepocephalidae	Ophidiidae	
Bathydraconidae	Paralepididae	
Bathymasteridae	Paralichthyidae	
Bythitidae	Phosichthyidae	
Chlorophthalmidae	Polyprionidae	
Clupeidae	Scombridae	
Cottidae	Scopelarchidae	
Gempylidae	Scorpaenidae	
Grammatidae	Sternopygidae	
Gymnotidae	Stichaeidae	
Hemiramphidae	Synodontidae	
Ipnopidae	Trachichthyidae	
Labrisomidae	Zenarchopterid	

lepididae lichthyidae sichthyidae prionidae nbridae pelarchidae paenidae nopygidae haeidae odontidae hichthyidae archopteridae

What changes are we talking about? Orders "new"

- · Previously as families (sometimes suborders in FoW) of Osmeriformes (number of families): 4 Alepocephaliformes (3)
- Argentiniformes (4)
- Galaxiiformes (1)
- Lepidogalaxiiformes (1)

Attempt to define criteria

Within and constrained by an established phylogeny

- Morphologic: The more taxa look alike the more and at higher rank they should be classified together
- Ecologic: in particular the life zone (salt or fresh) waters)
- · Ontogenic: about the morphology/anatomy of larvae.
- Practical: split speciose taxa vs not multiplying monotypic families

New classification of bony fishes, Bailly, N. et al.

What changes are we talking about? Orders "new"

 Previously as families in Perciformes in various suborders (number of families): 9
 Ephippiformes from Acanthuroidei (2)
 Chaetodontiformes from Percoidei (2)
 Cichliformes from Labroidei (1)
 Carangiformes from Percoidei (5)

Centrarchiformes from Percoidei (2) Lobotiformes from Percoidei (2) Pempheriformes from Percoidei (13) Spariformes from Percoidei (4) Uranoscopiformes from Trachinoidei (4)

What changes are we talking about? Orders "lost" 8

- Orders in CofF/FB are not any more in DF: 8
- · Gasterosteiformes:
- In Zoarciformes (Cottioidei:Gasterosteales)
- Gobiesociformes: In Blenniiformes (Gobiesocoidei)
- Lepidosireniformes:
- In Ceratodontiformes (Lepidosirenoidei) • Saccopharyngiformes: In Anguilliformes
- Saccopharyngiformes: In Anguilliformes
 Scorpaeniformes: In Perciformes (Scorpaenoidei but restricted circumscription)
- Cetomimiformes:
- Stephanoberyciformes: In Beryciformes

In Beryciformes

 Incertae sedis Elassomatidae (In Perciformes in FB): In Centrarchiformes

What changes are we talking about? Orders "new"

 Previsously as families in various orders (number of families): 3
 Hiodontiformes (1) from Osteoglossifor

Hiodontiformes (1) from Osteoglossiformes Holocentriformes (1) from Beryciformes Stylephoriformes (1) from Lampriformes What changes are we talking about? Orders

- From 49 to 67 orders
- 15 as changed ranks from suborders or families
- · 13 with family re-arrangements

What changes are we talking about? Orders "lost" 8

- 9 suborder
- · Infrastructure internal access
- · What about external dissemination?
- Importance of policies, even for internal uses, for users' information and proper management by the infrastructure

Higher classification

A Higher Level Classification of All Living Organisms, submitted to PloS One Michael A. Ruggiero, Dennis P. Gordon, Nicolas Bailly, Thierry Bourgoin, Richard C. Brusca, Thomas C. Cavalier-Smith, Michael D. Guiry, Paul M. Kirk. Thomas M. Orrell

New classification of bony fishes, Bailly, N. et al.

Higher classification

Phylum Chordata Subphylum Vertebrata [-Craniata] Infrachelum Aenatha **Class** Cephalaspidomorphi Class Myxini Infranhvium Gnathostomata Superclass Chondrichthyes **Class Elasmobranchi Class Holocephali** Superclass Osteichthyes **Class Actinopterygii** Subclass Chondrostei Subclass Cladistia Subclass Neopterygii Infraclass Holoste Infraciass Teleoste **Class Coelacanthimorpha Class Dipnol** Superclass Tetranoda

Concluisions

- In FishBase, implementation of family changes asap in coordination with CofF
- Changes in orders after 2nd assessment but Perciformes suborders could be done asap
- Implement higher classification
- Coordinate with other initiatives in particular CofF and FoW

Maraming Salamat Po

The Consulate General of France in Vancouver



Nicolas Bailly (PhD) is an ichthyologist who specializes in Biodiversity Informatics since 1983, mainly on the database structures for taxonomy and systematics. He is currently the FishBase Project Manager in the Philippines (since 2005). After being the Head of the Philippine Office of the WorldFish Center (now WorldFish) for 5 years (2005-2010), he is now acting as the FIN Scientific Director (FishBase Information and Research Group, 2011-present). He participated to the creation of the FishBase Consortium of which he was the head for one year. He is a scientific advisor for SeaLifeBase. He participated to the following projects under the European EC-FP5, FP6 and FP7, all related to biodiversity informatics: ERMS, ENHSIN, Fauna Europaea, BioCase, ENBI, D4Science (I and II), HighARCS, BioFresh, iMarine, and EU-BON. He organized the 3rd GBIF Governing Board meeting in Paris (2001). He participated in many initiatives on biodiversity information systems at the French national level during his employment at the Muséum National d'Histoire Naturelle in Paris (1992-2005). He is currently the chair of the Taxonomic Group (since 2007) and the vice-chair of the Global Team of the Catalogue of Life (since 2013). He is a co-author of the second iteration of the new classification of bony fishes published on the web on 27 November 2013 (http://www.deepfin.org/Classification_v2.htm).



OsteoBase, Tercerie, S. et al.


OSTEOBASE: AN ONLINE INTERACTIVE TOOL FOR OSTEOLOGICAL KNOWLEDGE AND IDENTIFICATION 4

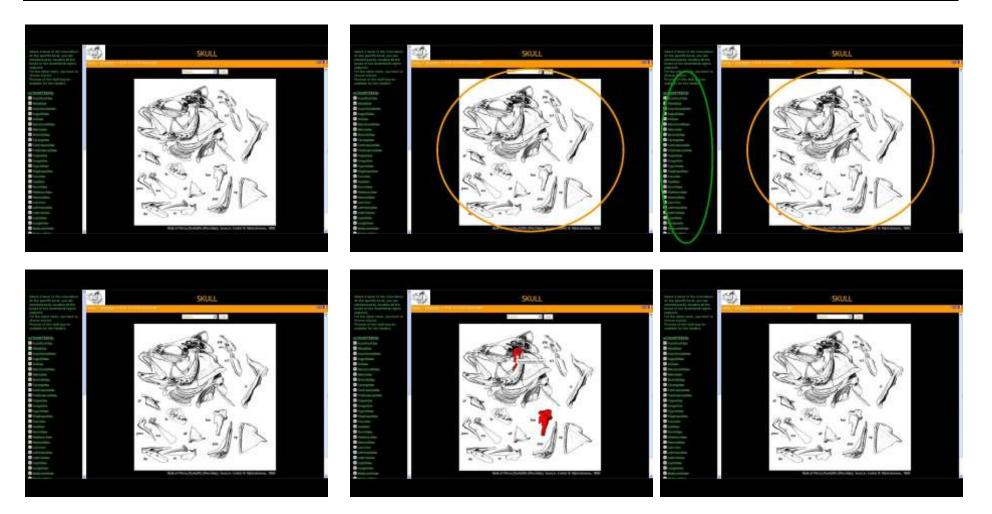
- Sandrine TERCERIE, Service du patrimoine naturel, MNHN, 36 rue Geoffroy Saint-Hilaire, 75231 Paris Cedex 05, France; <u>tercerie@mnhn.fr</u>
- P. Béarez, UMR 7209, Département Écologie et gestion de la biodiversité, MNHN, 55 rue Buffon, 75231 Paris Cedex 05, France
- R. Vignes-Lebbe, UMR 7207, Département Histoire de la Terre, MNHN, 57 rue Cuvier, 75231 Paris Cedex 05, France
- P. Pruvost, UMR 7208, Département Milieux et peuplements aquatiques, MNHN, 43 rue Cuvier, 75231 Paris Cedex 05, France
- I. Valderrama, UMR 7209, Département Écologie et gestion de la biodiversité, MNHN, 55 rue Buffon, 75231 Paris Cedex 05, France.
- N. Bailly, WorldFish Center- FIN/ABIO, c/o IRRI, Khush Hall, IRRI College, Los Baños, Laguna 4031, Philippines
- G. Lecointre, UMR 7138, Département Systématique et évolution, MNHN, 57 rue Cuvier, 75231 Paris Cedex 05, France

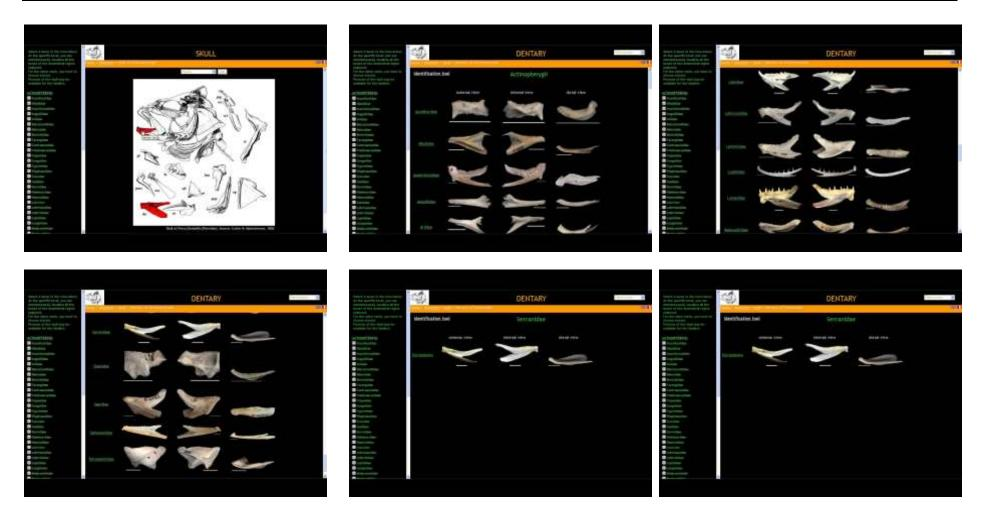
Bones constitute the essential research material of several fields in biology. To ensure the reliability of osteological identifications, researchers need reference collections for comparison purposes. OsteoBase is an interdisciplinary project that aims to develop an online interactive tool for osteological identification, fish osteology learning and comparative anatomy practice. One of the main originalities of OsteoBase is the navigation through the pictures: the entire osteology can be explored just by hovering and clicking on pictures, and can therefore be used as an educational tool to learn osteology. This bilingual website (English/French) provides a double access to pictures, either by bone or by taxon, which can be sorted by geographical zones. Additional ways to sort and to filter the data will be added when the number of taxa will increase significantly. OsteoBase also manages osteometric data which can be downloaded. This prototype is hosted in the Muséum national d'Histoire naturelle (MNHN, Paris: http://osteobase.mnhn.fr). For the time being, it includes parts of the cranial and post-cranial skeleton of 57 fish species (Actinopterygii) representing 46 families and 18 orders. All the specimens illustrated are housed in the MNHN fishbone collection. A unique link exists between FishBase and OsteoBase species (link 1-1 between both databases) so that users can benefit from the complementary of both tools. This work began with a master training course and then it was supported by different initiatives/programs within the MNHN (ATM Form, e-muséum).

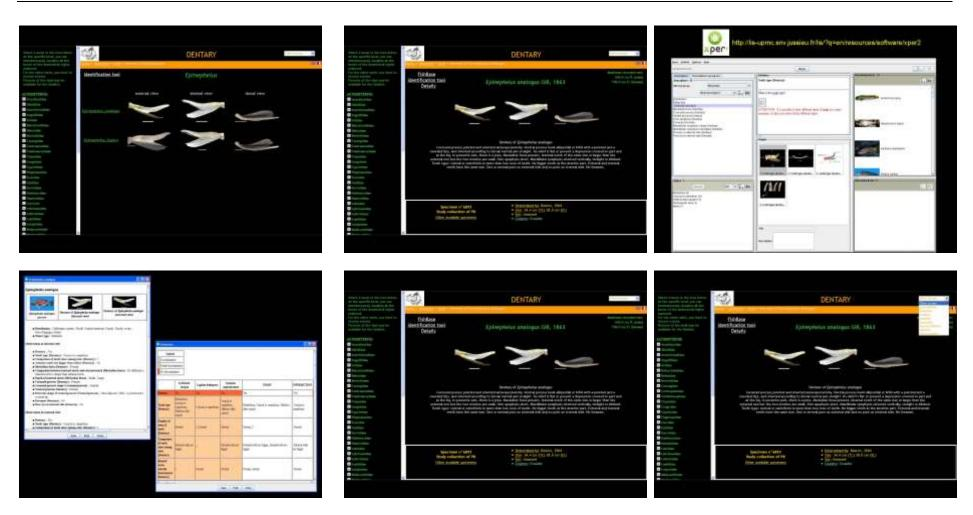
⁴ Cite as: Tercerie, S., Béarez, P., Vigne-Lebbe, R., Pruvost, P., Valderrama, I., Bailly, N., Lecointre, G. (2014) OsteoBase, an online interactive tool for osteological knowledge and identification, p. 31-38. In: Palomares, MLD, Taylor, E, Pauly, D (eds.), 12th FishBase Symposium, Big Old Data and Shiny New Insights: Using FishBase for Research. September 8, 2014, Beaty Museum of Biodiversity, University of British Columbia, Vancouver, Canada. A report prepared by the *Sea Around Us* to the Paul G Allen Family Foundation and the Pew Charitable Trusts.

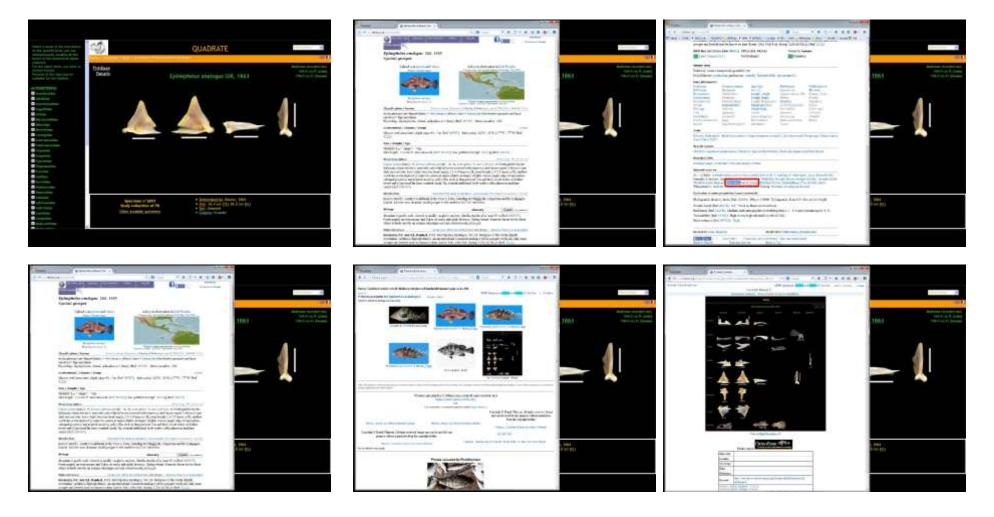
OsteoBase, Tercerie, S. et al.





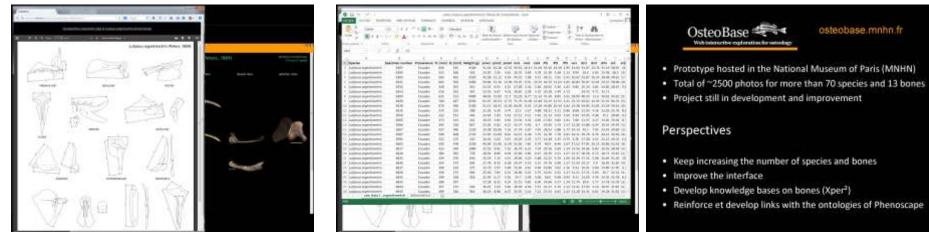






CALL I SKUU Deter 124, 1841 53/191 SKULL

OsteoBase, Tercerie, S. et al.





Sandrine Tercerie is currently one of the assignment managers of the French taxonomic register for mainland and overseas, at the Natural Heritage Department, Muséum national d'Histoire naturelle (MNHN), Paris. She has also worked on ontologies and their use in bioinformatics tools to manage morphological data, as a member of a research team focused on acanthomorph systematics (UMR 7138, Systematics and Evolution Department, MNHN). She designed the OsteoBase project during her master's studies at the Université Pierre et Marie Curie (Paris VI) and since then she goes on developing this online interactive tool designed for osteological knowledge and identification.



- Prototype hosted in the National Museum of Paris (MNHN)

Reinforce et develop links with the ontologies of Phenoscape

FISH-BoL, Hanner, R.

FISH-BOL: THE GLOBAL BARCODING INITIATIVE FOR ALL FISHES OF THE WORLD⁵

Robert HANNER

University of Guelph, Centre for Biodiversity Genomics, Guelph, Ontario, Canada; <u>rhanner@uoguelph.ca</u>


The Fish Barcode of Life Initiative (FISH-BoL) is a global effort to coordinate an assembly of a standardized reference DNA sequence library for all finfish species, one that is derived from voucher specimens with authoritative taxonomic identifications. The benefits of barcoding fishes include facilitating species identification for all potential users, including taxonomists; highlighting specimens that represent a range expansion of known species; flagging previously unrecognized species; and perhaps most importantly, enabling identifications where traditional methods are not applicable, in particular linking eggs and larval stages to the adult forms. About 30% of the 33,000 valid fish species have at least one barcode (more than 10,000), a result stemming from the about 100,000 specimens barcoded since the start of the initiative. Interestingly, more than 2,000 barcode clusters could not be identified: 2,000 over 12,000 in total which may represent the rate of cryptic diversity in fishes (15%). More species remain to be described and named. At the early stages of FISH-BoL, FishBase provided the complete list of names, as well as regional lists for the system information management purposes, broadly based on the FAO fisheries statistics areas. New updates are difficult to integrate though, and FishBase needs to develop the relevant web services to facilitate data exchange. This is also the case with CofF from where the type information, in particular on the type locality, is crucial for the barcoding exercise (having at least one barcode from the type locality to fix the name-barcode links).

Not all groups of fishes respond satisfactorily to barcode identification (e.g., sturgeons, cichlids in East African lakes), and some additional markers remain to be found and experimented. Also data sharing issues may hide the actual barcode coverage of finfishes. Misidentifications of the voucher specimens are also a difficult issue, generating unnecessary questions about species validity, or genus or even family monophyly. The involvement of specialists is highly appreciated there. However, over the last 9 years the Fish Barcode of Life effort has been creating a valuable public resource in the form of an electronic database containing DNA barcodes, images, and geospatial coordinates of examined specimens. The database contains linkages to voucher specimens, information on species distributions, nomenclature, authoritative taxonomic information, collateral natural history information and literature citations. FISHBoL thus complements and enhances existing information resources, including the Catalog of Fishes, FishBase and various genomics databases. The current status of the initiative will be presented as well as some hints for a future strategy to complete the FISH-BoL catalogue.

⁵ Cite as: Hanner, R. (2014) FISH-BoL: the global barcoding initiative for all fishes of the world, p. 39-52. In: Palomares, MLD, Taylor, E, Pauly, D (eds.), 12th FishBase Symposium, Big Old Data and Shiny New Insights: Using FishBase for Research. September 8, 2014, Beaty Museum of Biodiversity, University of British Columbia, Vancouver, Canada. A report prepared by the *Sea Around Us* to the Paul G Allen Family Foundation and the Pew Charitable Trusts.

FISH-BoL, Hanner, R.




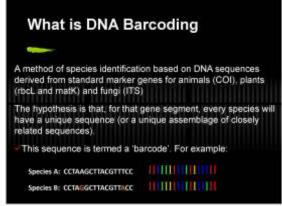



Biological specimens: — come in many forms

















FISH-BoL, Hanner, R.



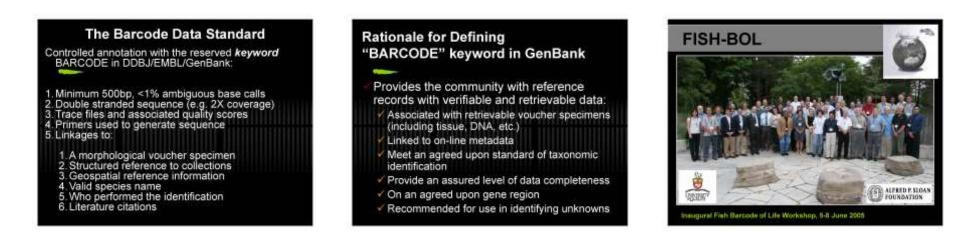






Phred Score	Error	Accuracy
10	1 in 10	90%
20	1 in 100	99%
30	1 in 1,000	99.9%
40	1 in 10,000	99.99%
50	1 in 100,000	99.999%

FISH-BoL, Hanner, R.



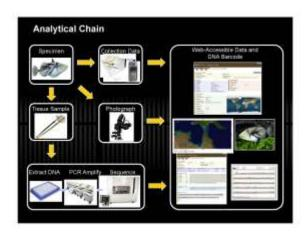
First BARCODE Compliant Publication

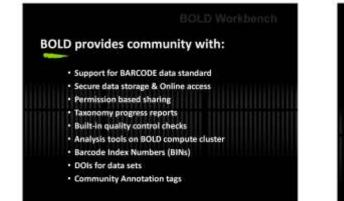
Construction
 C

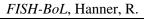
ANALYSE COMPAREMENTS IN THE REPORT OF A DESCRIPTION OF A

and a second second









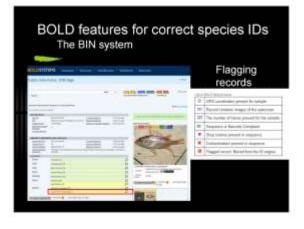




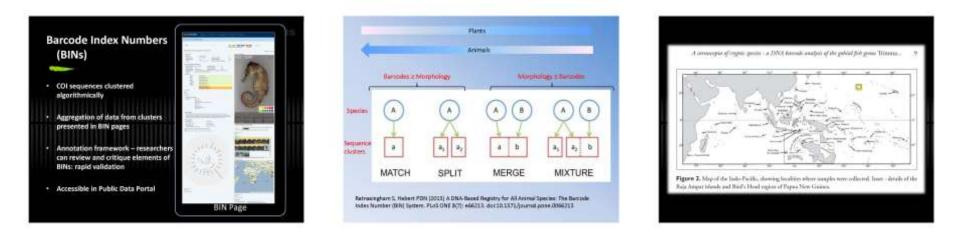








FISH-BoL, Hanner, R.



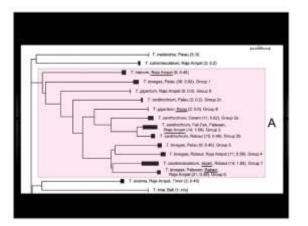

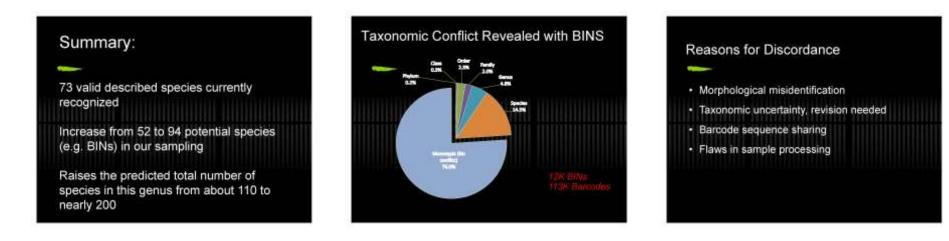


Table 1 D 1	1				4.1		12	1.1.1		1.1	é	257	
Table 1. Result	a from a	1-010	rend	e an	117515	100	47.3	peci	nen	01	77000	NA R	orga
-													
	L			11.		Mini	nexto a	listan	e berr	wes g			
Group #	Locilly		Vin	2	24	26	24	4	5	6	7		. 9
1 das 2' triogravit	Palais	78	41.5	17.5	21.3	19.3	187	21.5	21.1	22.4	28.5	21.ñ	136.3
2 (is T issishadown)	FEFFRA	14	1.6	-	22	2.5	26.1	14.7	14.8	14.2	13.6	59.7	15.3
In the X subshadowed	Centre	11	8.6		4	7.8	36.5	15.8	14.8	16.2	13.0	12.0	17.3
3h (m T. sanchovirand	Robard	15	0.5			-	16.7	16.2	14.6	19.1	34.6	10.5	14.6
Is (as X asubadram)	Pulsta	3.	0.0				-	15.8	16.9	15.7	14.6	15.6.	15.9
4.tes 7 resignant	RA/Re	11	11. 16					-	9.2	15	9.1	15.1	17.0
6 (as X weight)	Polais	-8	0.5						-	9.5	14.1	14.7	18.5
to day X wargard	7/Ra/RA	11	0.4		_			-		-	7.8	14.5	16,8
7 (as 7: avegair)	Japan/Ba	14	1.7				-	-	-		-	14.1	10.8
R.Im T passage)	Pulser	2	8,0				-						16.7
Plie E gipmanel	BA.	- 6	D.0.						-	11			




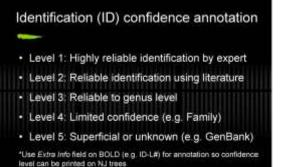
FISH-BoL, Hanner, R.



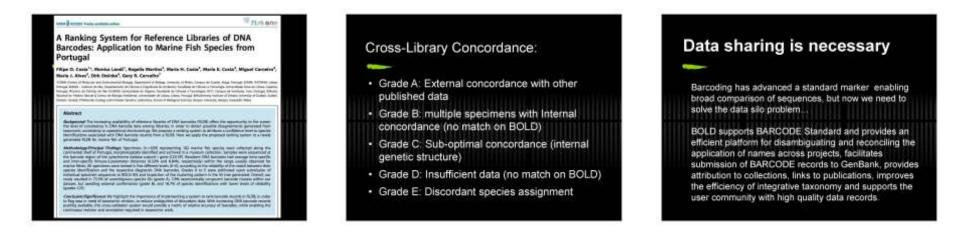
At Issue (for fishes):

- BOLD taxonomy Browser lists ~12,500 species and 113,000 specimens barcoded (including GenBank data) with 2K un-named BIN clusters
- An unacceptable proportion of "barcoding" papers using outmoded approaches, lacking reference to vouchers and trace files
- Community annotation of BARCODE records on BOLD needed, especially to highlight topotypic material, questionable IDs, etc.
- New descriptions need accompanying barcodes!





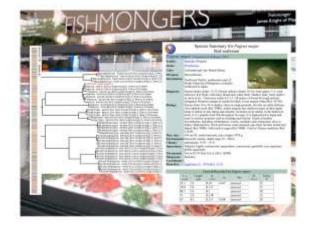
FISH-BoL, Hanner, R.



Database linkages needed

Accessing names and type localities from, and providing Barcode and BIN information to Catalog of Fishes could aid taxonomic calibration

Providing locality and Barcode data to FishBase could extend knowledge of species ranges and aid fish identification, while extracting range data from FishBase could aid identification of outliers in BOLD





FISH-BoL, Hanner, R.





Key Results:

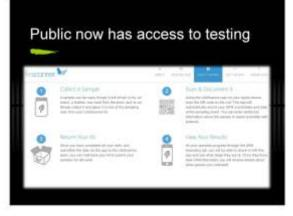
- C.....
- Mislabeling was found in 27 of the 46 fish types tested (59%)
- 44% of all the grocery stores, restaurants and sushi venues visited sold mislabeled seafood
- Between one-fifth to more than one-third of the halibut, grouper, cod and Chilean seabass samples were mislabeled
 Only seven of the 120 red snapper samples were honestly labeled
- Species on the FDA "Do Not Eat" list for sensitive groups were mislabeled as other species (e.g. Tilefish, King Mackerel)

Seafood Fraud: over 100 studies

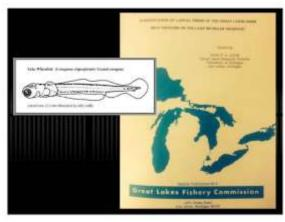


FISH-BoL, Hanner, R.

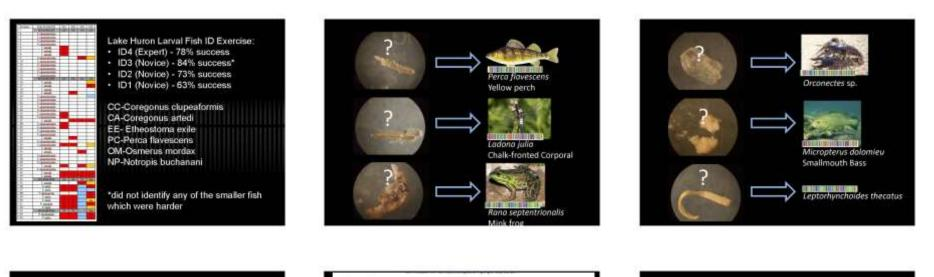


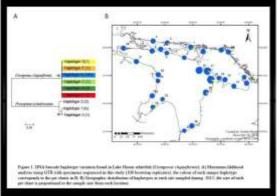







FISH-BoL, Hanner, R.







ent, over at he sizualties. The

here it was pro

ting more presents, et alores ty fire studies an old endowns, presentative and to serve (Deferring et al. 2005) Willardev et al. 2005, 2007). While show DOM-vegences may be present at high density in dis-entimentation of macro-equilitant setular schemeticity communities of macro-equilitant setular schemeticity on the president of DOM to the source of the setular density of the setulation of the setular schemeticity on the president of DOM to the source of the setular eventuation of superstanding the setulation of the setulation DOM to the source of the setulation derived the setulation of the setulation of the setulation DOM to the source of the setulation interface of the setulation building dises controlled constructions and their ex-sential statistics 31 around to polynomic schemetical (set origotic) and the setulation of the setulation building dises controlled constructions and the indi-set (Shanda et al. 2017(sc)). This shades outside with the source of the schemetical construction of the setulation building dises, the base for an annear oblication of the setulation. The Association building is a scheme englishing the setulation of the schemetic of the schemetic of the separation for the schemetic of the schemetic of the separation for the schemetic of the schemetic of the sequencing the the schemetic of the schemetic of the sequencing the the construction of schemetic of the sequencing the schemetic of the schemetic of the schemetic of 2003; Kan & Ferrer 2005; University of the schemetic of the schemetic 2003; Kan & Ferrer 2005; University of the schemetic of the schemetic 2003; Kan & Ferrer 2005; University of the schemetic of the schemetic 2005; Kan & Ferrer 2005; University of the schemetic of the schemetic 2007; Kan & Ferrer 2005; University of the schemetic of the schemetic 2007; Kan & Ferrer 2005; University of the schemetic of the schemetic 2007; Kan & Ferrer 2005; University of the schemetic of the schemetic 2007; Kan & F

(ENALS AND INCOME convolution conference on the second and provide the second of the s

Chiefly due to the fact that its data standards enhance current practices in Molecular ID

The success of Barcoding is...

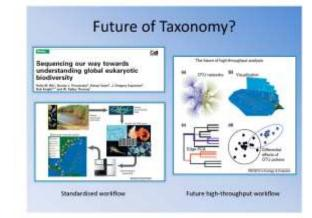
Standardization, large-scale collaboration, compulsory deposition of voucher specimens and active curation of the resulting database supports diverse applications, highlighting the importance of taxonomists and collections


FISH-BoL, Hanner, R.

Expected Benefits:

Standardize the application of names.
Facilitate species identification for all users, particularly in cases where traditional methods are not applicable.
Highlight specimens that represent a range expansion of known species.
Flag unrecognized or cryptic diversity.
Demonstrate the value of collections and taxonomists contributing to the campaign.





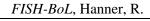






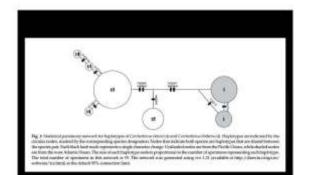
- Members of the Hanner lab (past & present) Paul Hebert & the Biodiversity Institute of Ontario (BIO) staff
- Royal Ontario Museum
- Jon Deeds and Haile Yancy, US FDA
- Participants of the FISH-BOL Campaign
- The International Barcode of Life Project (iBOL.org)

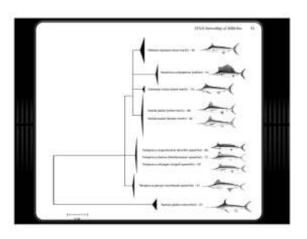






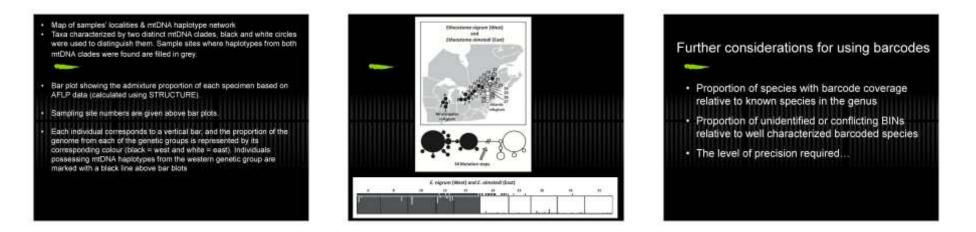
poin	Name of Party and Address of Addr	Charactern Software appropri
D-Cardentina consta D-Nerlanis tata	©-©-©®	3
1): Cardantanar terrapinea 2): Cardantanas terrapinea	0.00	
2): Carvanteros milanyteros 2): Carvanteros sectos	0-00	Box 11
2) Manufes anno 2) Ministria Andri	0-0-0	*
10-Cervlertinus gelapagewin (Cervlertinus decarto see Fig. 4) 2: Cervlertunes lengteenes	®	*







FISH-BoL, Hanner, R.



Robert Hanner is the Associate Director for the Canadian Barcode of Life Network, headquartered at the Biodiversity Institute of Ontario, University of Guelph. He currently chairs the Database Working Group of the Consortium for the Barcode of Life (CBOL) and also serves as Campaign Coordinator for the Fish Barcode of Life (FISH-BOL) initiative, a project of global scale that aims to assemble a standard reference sequence library for the molecular identification of all fishes. Dr. Hanner is a Past President of the International Society for Biological and Environmental Repositories (ISBER). Prior to his arrival in Guelph (August of 2005), he served as the Scientific Program Director for the Coriell Cell Repositories (at the Coriell Institute for Medical Research) and prior to that, he was a Curatorial Associate at the American Museum of Natural History where he spearheaded the establishment of the Ambrose Monell Collection for Molecular and Microbial Research.



Multi-model ensemble projections on climate change, Cheung, W.

Multi-model ensemble projections of climate change effects on global marine biodiversity $^{\rm 6}$

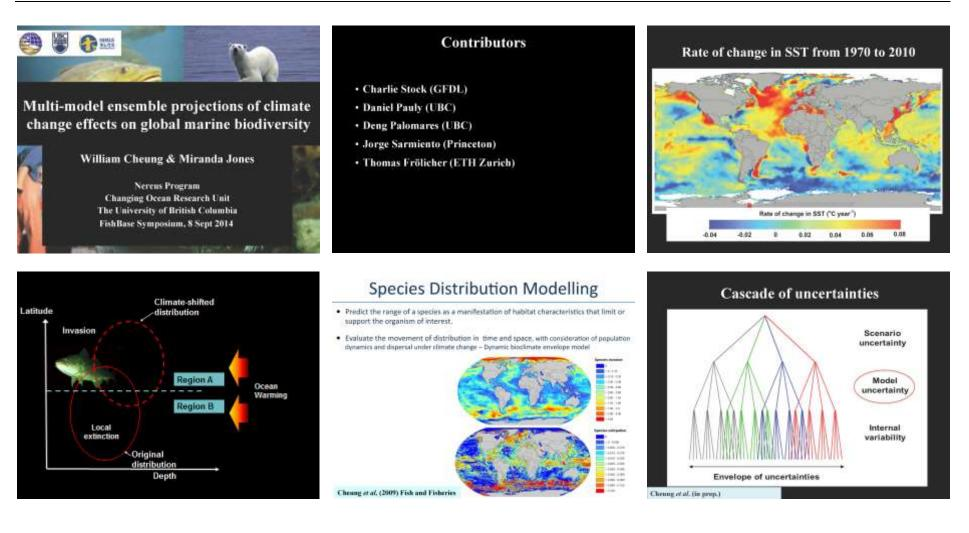
William CHEUNG

Assistant Professor, Fisheries Centre, University of British Columbia, w.cheung@fisheries.ubc.ca

Species Distribution Models (SDMs) are important tools to explore the effects of future global changes in biodiversity. Previous studies show that variability is introduced into projected distributions through alternative datasets and modelling procedures. However, a multi-model approach to assess biogeographic shifts at the global scale is still rarely applied, particularly in the marine environment. Here we apply three SDMs to assess the global patterns of change in species richness, invasion and extinction intensity in the world's oceans. Specifically, AquaMaps, Maxent and the Dynamic Bioclimate Envelope Model are three commonly applied approaches in the marine environment and have been evaluated and validated in previous studies. We make species-specific projections of distribution shift using each SDM, subsequently aggregating them to calculate indices of change across a set of 802 species of exploited marine fishes and invertebrates. Results indicate an average poleward latitudinal shift across species and SDMs at a rate of 15.5 and 25.6 km per decade for a low and high emissions climate change scenario respectively. Predicted distribution shifts result in hotspots of local invasion intensity in high latitude regions while local extinctions were concentrated near the equator. Specifically, between 10°N and 10°S, we predicted that, on average, 6.5 species would become locally extinct per 0.5° latitude under the climate change emissions scenario RCP (Representative Concentration Pathway) 8.5. Average invasions were predicted to be 2.0 species per 0.5° latitude in the Arctic Ocean and 1.5 species per 0.5° latitude in the Southern Ocean. These averaged global hotspots of invasion and local extinction intensity are robust to the different SDM used and coincide with high levels of agreement.

⁶ Cite as: Cheung, W. (2014) Multi-model ensemble projections of climate change effects on global marine biodiversity, p. 53-57. In: Palomares, MLD, Taylor, E, Pauly, D (eds.), 12th FishBase Symposium, Big Old Data and Shiny New Insights: Using FishBase for Research. September 8, 2014, Beaty Museum of Biodiversity, University of British Columbia, Vancouver, Canada. A report prepared by the *Sea Around Us* to the Paul G Allen Family Foundation and the Pew Charitable Trusts.

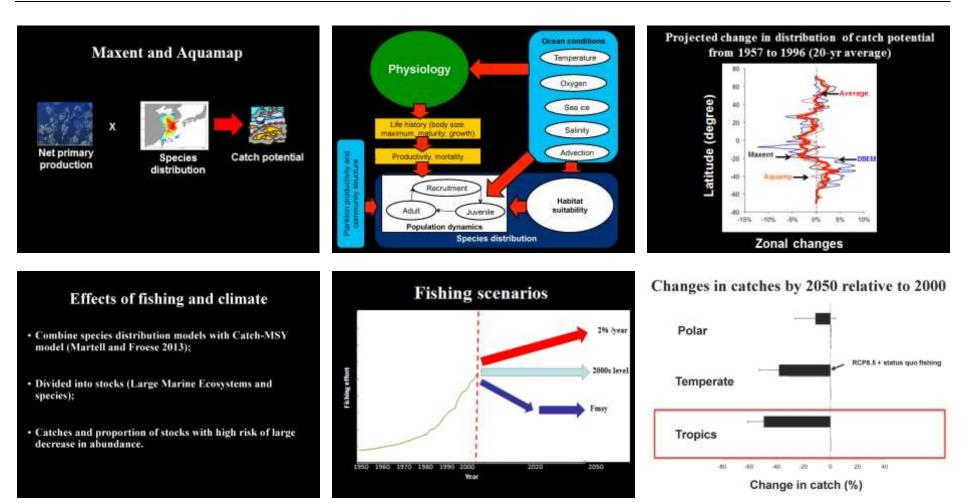
Multi-model ensemble projections on climate change, Cheung, W.



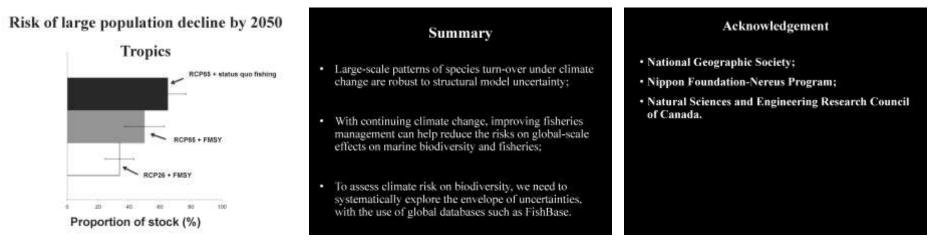
Multi-model ensemble projections on climate change, Cheung, W.

The Models Projected Distribution Shifts (RCP8.5) Projected Invasion and local extinction DBEM Aquamap Maxent AquaMaps (Kaschner et al. 2006; 2008) (in FishBase) RCP2.6 RCP8.5 Simple, trapezoidal response curve Maxent (Phillips et al. 2004; 2006) Complex Bayesian approach of all be he he he he he and the lots and hid best had been 1000 1010 1000 1000 1000 1000 1000 Dynamic Bioclimate Envelope Model (DBEM) 900 species of exploited fishes and invertebrates globally; (Cheung et al. 2008; 2011) Year: 2000 to 2050, RCP 2.6 and RCP 8.5; · Delimiting approach, incorporating logistic population Driven by outputs from GFDL ESM2M. growth model, ecophysiology and dispersal Jones and Cheung (in press) ICES Journal of Marine Science Jones and Cheung (in press) ICES Journal of Marine Science Invasion intensity (RCP 8.5) Extinction intensity (RCP 8.5) How projections of catch potential differ between species distribution models? 1999 2 or 3 model agreement 2000 2 or 3 readed agreement 10000 2 model agreement Introdel agreement

Multi-model ensemble projections on climate change, Cheung, W.



Multi-model ensemble projections on climate change, Cheung, W.



William Cheung is an Assistant Professor at the <u>UBC Fisheries Centre</u> since 2011, and is head of the Changing Ocean Research <u>Unit (CORU)</u>. William obtained a BSc. (Biology) in 1998, and subsequently a M.Phil. in 2001 from the University of Hong Kong. After working in WWF Hong Kong for two years, he moved to Vancouver and completed his PhD in Resource Management and Environmental Studies in the UBC Fisheries Centre in 2007. He then worked as a postdoctoral fellow in the *Sea Around Us* project for two years. From 2009 to 2011, he was Lecturer in Marine Ecosystem Services in the <u>School of Environmental Sciences</u>, <u>University of East Anglia</u> in the UK. Currently, his main research area is on assessing impacts of fishing and climate change on marine ecosystems and their goods and services, and studying ways to reconcile trade-offs in their management. Specifically, he develops empirical and numerical simulation models to examine the impacts of climate change on marine biodiversity and fisheries, globally and in various regional seas. He applies interdisciplinary approaches to evaluate the trade-offs between ecological, economic and social objectives in managing coastal social-ecological systems. Moreover, his research involves the development and application of original approaches to study historical changes in fish stocks and ecosystems. He works on various interdisciplinary research projects with global collaboration networks in the UK, China, Australia, Africa, USA and Canada. He has been a member of the <u>IUCN Groupers and Wrasses Species Specialist Group</u> since 2005 and serves on the editorial board of *Fish and Fisheries* and *International Journal of Sustainable Society*.



FishBase in trophic ecosystem modelling, Arreguin-Sanchez, F. et al.

THE ROLE OF FISHBASE IN TROPHIC ECOSYSTEM MODELLING⁷

- **Francisco ARREGUIN-SANCHEZ**, Instituto Politécnico Nacional, Centro Interdisciplinario de Ciencias Marinas (CICIMAR), Apartado Postal 592, La Paz, 23090, Baja California Sur, México; <u>farregui@ipn.mx</u>
- and Gustavo de la Cruz Aqüero, **Manuel J. Zetina-Réjon (presentor)**, Pablo del Monte-Luna, Mirtha Albañez-Lucero, Arturo Tripp-Quezada, José de la Cruz Agüero; CICIMAR

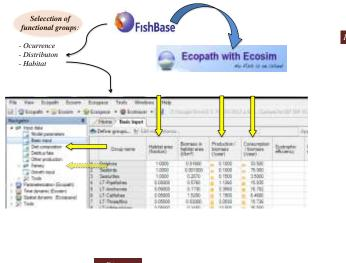
In 1995, Dr Rainer Froese invited Mexican scientists to join FishBase. At that time, ichthyologists responsible for collections and fish ecologists were not fully convinced of the benefits of sharing data at a global level. Fisheries biologists were more open to FishBase because they recognized the value of easily accessible data for modelling as a base tool for natural resources management. The FishBase module in Mexico begun in 1996 with a small grant from CONABIO (National Commission of Biodiversity) to contribute to a database of Mexican fishes using FishBase as a bridge. A strong link between FishBase and trophic ecosystem modelling began, which we assume has a parallel history in other parts of the world. Today, the role of FishBase in trophic ecosystem modelling is more than indubitable; it is almost inseparable. Take the input scheme of the software Ecopath with Ecosim (EwE) as an example. FishBase contributes with both, inputs and/or confirmation-validity of model parametrization. Primary information, such as species distribution, habitat, occurrence and depth ranges help in constructing the components of an ecosystem. Once an ecosystem is constructed, modelers turn to FishBase to assemble Ecopath input parameters (P/B, Q/B, diets, food items, predators, trophic levels, etc.). Once an Ecopath model is balanced, modelers may proceed to time-dynamic modelling of the ecosystem using Ecosim. For this, FishBase links from species groups to catch time series (to FAO catch statistics via ISCAAP codes, or to the Sea Around Us reconstructed catches database), recruitment time series, or specific information to identify environmental variables that force a species' production. The next step, time-space modelling with Ecospace, is also facilitated with the relevant FishBase data on fish habitats, occurrences, ecology, swimming speed, among others. Globally, FishBase provides a powerful base that supports interpretations of EwE outputs, to create realistic scenarios of ecosystem management or to test theoretical hypotheses. Last but not the least, FishBase plays a relevant role in teaching the practice of ecosystem modelling. CICIMAR, for instance, offers an Ecopath course each semester since mid 1996. FishBase is used throughout this course as a basic tool to obtain information on and thus construct an ecosystem model, and in addition, to learn about fish around the world. In this contribution, we show some examples where FishBase and EwE interact in the process of constructing trophic ecosystem models.

⁷ Cite as: Arreguin-Sanchez, F, de la Cruz Aqüero, G, Zetina-Réjon, MJ, del Monte-Luna, P, Albañez-Lucero, M, Tripp-Quezada, A, de la Cruz Agüero, J (2014) The role of FishBase in trophic ecosystem modelling, p. 58-64. In: Palomares, MLD, Taylor, E, Pauly, D (eds.), 12th FishBase Symposium, Big Old Data and Shiny New Insights: Using FishBase for Research. September 8, 2014, Beaty Museum of Biodiversity, University of British Columbia, Vancouver, Canada. A report prepared by the *Sea Around Us* to the Paul G Allen Family Foundation and the Pew Charitable Trusts.

FishBase in trophic ecosystem modelling, Arreguin-Sanchez, F. et al.



FishBase in trophic ecosystem modelling, Arreguin-Sanchez, F. et al.



SUSSES LINES				
laberies: compress	at paradisk yes			
ACATIsherics: prod	a first publication : a	orchi (Plahartes Wild 1)	Sca Arnend Us	
ture information	Log desired by			Collaboration
veation	Constant parties	Apolia	Reference	
AD muse	Synonyma	Gjoydi	Aquacuters	Peters
sceywyras.	Mytabolies	Langelb-module	Appointer prefix	Storps, Drite
COLUMN STATE	Predatory	Thirds produce	79(1019)	Security
down and the state	CONTRACT OF THE PARTY	Leigh Inspander		Cignities.
CARS	Reproduction	Maphumetrica	Allele theparturbes	Splat
			Hartshiller	Swith, type
	Maturity	Marphalogy.		
cology	Maturity	Marphalogy.	Chamber	that ever
laobegy Inter				
Ecology Unit Food mana Food comanyfrom	Spenning	Larves	(Okymany)	0.01 6060

Criming .	1800 m# TL	
Lards	= 90.P (m 176 P)	Relatorises.
	is in . An end of the $(1,1)^{\rm c}$. We do not find that the $(1,1)^{\rm c}$ and $(1,1)^{\rm c}$	Growth B crowtarts cata
-	-4.77 years itstimuted travelard and 6.	
Hartunal manifoldity (M)	911 6.6 9.21 - K.O. Ayer Extension from Linf., 8 and annual mean temp. = 34.2 - 10	NR.
A stor	14.0 man Repeated front tof it wath, may an it the last	
Topia .	4.0 +/-s.e. 0.59 isstanted from had data your 5.24 created boy wegts por year from concentration	
Panel .		
Panel IDVR): Catorians pro	wft	
California pro-	timates are derived from default values taken from FishBase and will thus prints for every oppulation. You can thange these values and recalculate the	-
Note: The served bo appro-	timates are derived from default values taken from FishBase and will thus prints for every oppulation. You can thange these values and recalculate the	
Note: The av	timates are derived from default values taken from FishBase and will thus prints for every oppulation. You can thange these values and recalculate the	

Other parameters estimated

by the model can also be used

for the the consistency test

Life Distance Party of Market State

Diets...

Food and Feeding Hebra: Diet Composition Auriliance eague

Main Facel Perce		Longiture Longiture Upt.	Pressor Life		Country	Lacatty	 ***	•
1000	- 62	-84	give Jakutte	1000		OGrants, (\$88.1881	44.83	
and the second s	10	18.	pre-Janlutte	100		PERSONAL PROFESSION, 1995 LINES.	11-100	
or equiprical lines	62		l letters -	1000		Tencyler read	podrue .	
Alexandra a	- 14		TRANS.	1992		Assurance and	000.00	
propheticana.	40	10	production	Sec.		125 ever 128 m off the facility many of losses well-prices	in e	
prophylics.	40		i larver	100		Rescycles count	100.46	
Todarkine .	- 95		- Mines	inter t		Annual chart	500.ml	

FishBase Offers a number of values of P/B (non-exploited) and for Q/B for the species (or functional groups) to check or provide inputs,

... the Consistency test

after the Balancing process

... but also to test estimated outputs as result of model parametrization (by observing ranges).

of using FishBase Omnivory Predation rates Respiration Prey overlap

Predator overlap

FishBase in trophic ecosystem modelling, Arreguin-Sanchez, F. et al.



Dopiete	Maximil PH	Han ref Sandlerg kines	Pauching time adductioned (0.3)	Fraction of other northito save to charges in feeding time	Resister effect on anoting time (3.1)	Density the contraction Quantum (1=1)	GBran GDA Garlanding temp[24]	Anisting power (0.2)
Detating	111 1011	1,1000	0.500	1.0050	8.0880	1,3600	1000.00	8,0008
Seatings		2.0000	0.5000	1,0060	2 2800	1 0800	1000.00	8.0000
Seniutes.		2 3000	0.5008	1.0080-	2,0800	1.0000	1010-00	1.0000
17 Parlston		2.0000	0.9000	1.00900	5.0800	1.0008	1000-00	2.0080
L'Unchevine		2 9000	0.5000	1.0080	8.0800	1,0000	1080.00	0.0000
LT-Catholee		2.3000	-3.5005	1.0086	6.0800	1.0000	1080.82	1.0008
LS-Thraidfink		3.8000	0.0008	1.0080	0.0800	1.0000	1000.00	100000
LT-Mile shows		2 1000	0.5008	1,0080	0.0800	1.0000	1000 88	8.0008

... time series of catch found in FishBase help to calibrate time dynamics model

FAO – Sea Around Us – recruitment

... about Ecosim input data

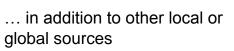
FishBase
support

	Optimum selenty (x3)	Salinty Silvence Silve spinner(ii)	Solinity Extension objice optimar(10)	Optimum temperature UOI	Temperature sciences inform spinous(ci)	Tergatalue salesere deve
Base	305.50	1008.00	1080.50	10.000	1008-00	\$300.00
ort	16,000	1000.00	1080.00	10,0000	1000.00	1300.06
	35 300	1303.00	1000.00	10.0000	1905 50	1000.00
	35.900	9909.00	1080.00	10-0000	1008-00	1300.00


Fitting time series in Northern Gulf of California

(Lercari & Arreguín-Sánchez 2008)


Fitting time series for Campeche Bank model



time series of local abundance (biomass, cpue...), primary production, forcing environmental variables

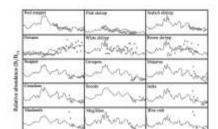


Sea lion (Zalophus californianus)

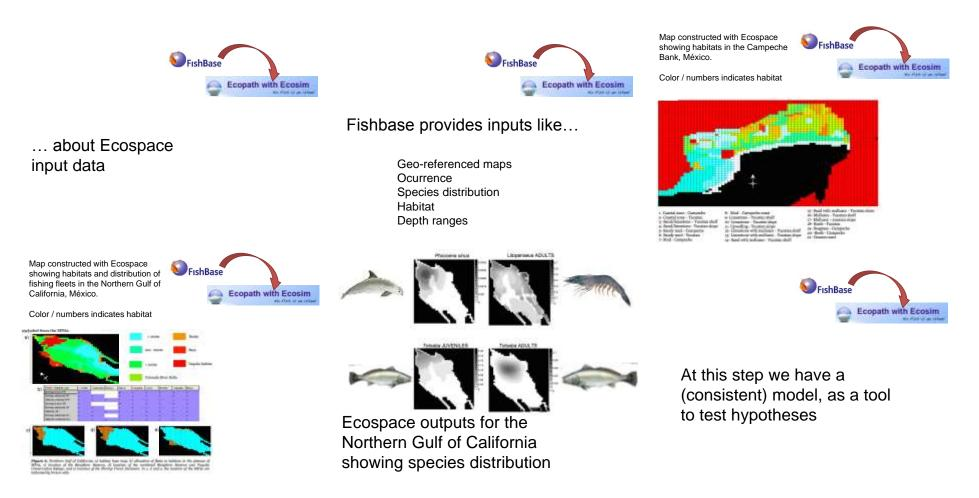


Blue shrimp (Litopenaeus stylirostris)

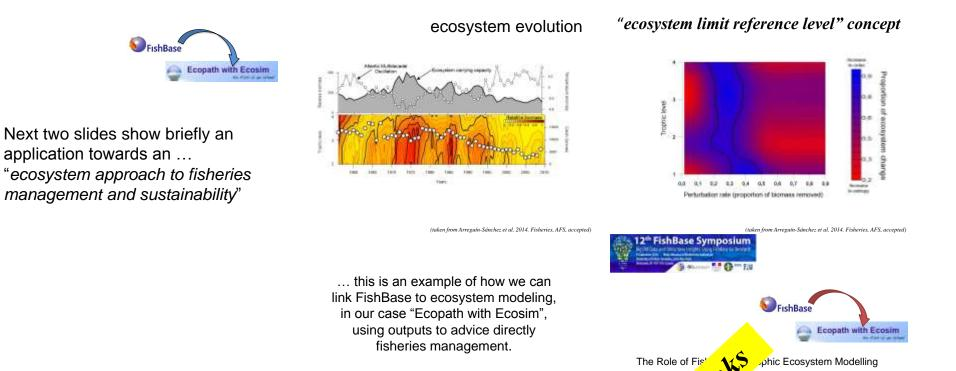
Brown shrimp (Farfantepenaeus californiensis



FishBase in trophic ecosystem modelling, Arreguin-Sanchez, F. et al.



FishBase in trophic ecosystem modelling, Arreguin-Sanchez, F. et al.



...so, we can identify limits of fishing of fish stocks in an ecosystem, derived from the holistic concept of "*ecosystem limit reference level*".

Instituto Politécnico Nacional, Centro Interdisciplinario de Ciencias Marina 🥼 farregui@ipn.mx

Francisco Arrea

Pablo del Monte

题 🚜

tavo de la Cruz Agüero, MANUEL J. ZETINA-REJÓN,

Albañez-Lucero, Arturo Tripp-Valdez, José de la Cruz-Agüero

FishBase in trophic ecosystem modelling, Arreguin-Sanchez, F. et al.

Francisco Arreguín-Sánchez is Professor at the National Polytechnic Institute at the Interdisciplinary Center of Marine Sciences (CICIMAR), in La Paz, Baja California Sur, Mexico. His research is focused on fish population dynamics, stock assessment and management; and since 1991 strongly involved in dynamics of exploited ecosystems, with emphasis on fisheries management. As FishBase Mexico coordinator (1995) he organizes the collection of data from the literature and internal research reports, and to convince Mexican ichthyologists to collaborate with FishBase, especially those holding scientific collections. He was director of CICIMAR (2001-2004), is member of the Mexican Academy of Sciences, and of the National System of Researchers. At the present he leads the Laboratory of Dynamics and Management of Aquatic Ecosystems and, through the active projects, his group maintain direct collaboration with more than 10 international scientific institutions and 15 at national level, as well as a strong and permanent linkage with governmental entities involved in management and conservation of living marine resources.



NF-UBC Nereus Program, Ota, Y.

NF-UBC NEREUS PROGRAM: TO ADVANCE OUR UNDERSTANDING OF THE FUTURE OF FISHERIES⁸

Yoshitaka OTA

Nereus Program Co-Director and Nippon Foundation Senior Research Fellow, Fisheries Centre, UBC; <u>y.ota@fisheries.ubc.ca</u>

The NF-UBC Nereus Program is an international marine science initiative aiming to advance our understanding of the future of fisheries at the global scale. By forming a collaborative research network of 7 research institutes—including UBC, Princeton University, Duke University, the University of Cambridge, the World Conservation Monitoring Centre, Stockholm Resilience Centre, and Utrecht University—we account for the complex socioecological systems of global fisheries and ocean governance in our projections regarding the future of fisheries and the world's oceans.

With an interdisciplinary approach that addresses climate change, marine biodiversity, coastal systems, fisheries economics, ocean governance, and marine anthropology, our assessments of the mechanistic dynamics that guide future ecological changes and corresponding impacts to fisheries are supported by international datasets. In particular, FishBase has provided essential data required for projections regarding changes in species distributions and abundances at various scales.

These collaborative initiatives provide vital opportunities to explore analytical gaps, combine interdisciplinary research perspectives, and create new datasets. However, it is important to acknowledge the full 'supply chain' required to produce these datasets, and to ensure that those who have gathered the data are not alienated from the final product. I argue that there is a need not only to promote meaningful academic interaction between data collectors and end users, but also to advance new ideas and support collective creativity above pragmatism.


⁸ Cite as: Ota, Y (2014) NF-UBC Nereus Program: to advance our understanding of the future of fisheries, p. 65-69. In: Palomares, MLD, Taylor, E, Pauly, D (eds.), 12th FishBase Symposium, Big Old Data and Shiny New Insights: Using FishBase for Research. September 8, 2014, Beaty Museum of Biodiversity, University of British Columbia, Vancouver, Canada. A report prepared by the *Sea Around Us* to the Paul G Allen Family Foundation and the Pew Charitable Trusts.

NF-UBC Nereus Program, Ota, Y.

Fish Base in Japanese







The partners

日本以回

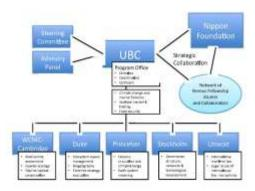
THE NIPPON FOUNDATION

UBC

- · Sits at science-policy interface
- Develop Capacity building of Marine Science and Ocean Governacne
- Big-picture fisheries science, importance of interdisciplinary network
- Developing new tools for global outlook



Receiving Feedbacks from Japanese Users



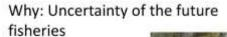
NF-UBC Nereus Program, Ota, Y.





Tom Spencer Carl Tolke

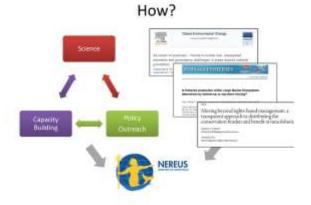
Ales Oude Efferant

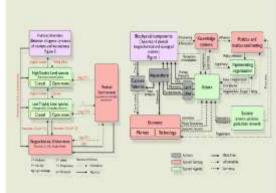


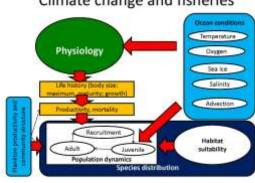


Why: new networks

- Mechanistic climate models exist: why not integrated with fisheries model (Cheung+)?
- Cumulative effects of manifold anthropologenic impacts
- Projecting the socio-ecological-governance system
- · Community development of adaptive capacity








Climate change and fisheries

NF-UBC Nereus Program, Ota, Y.

Collaboration research approach

Rey Guestiana	Thermotic Daples	Intellight	Regional State	diskel sale
Non will the scale organity support falsace charge to the falsace ²	 Scoperty Sco	 Gregan affect ex Not determine to the COS Grann Antificiation in the COS 	Danam of Dagen Ministration Solar Disarchistik previow the NULC Color None of Ministration of the NULC Color None of Ministration Note that the	 Orygen welatility Pit and untraction changes Display instance areas annual sandethis
Brow all the distribution of larg Behavior charge in the future?	 Obsribution Prost Arch Obsribution Obsribution Idelater Types 		 Bay short space or Pologic hadded Charge 	 Traple interactions Trap folgo biography
Non all Worth management and protocore adapt to due with "recoperant resolute" in the factor" in the factor"	 Booytee laad Boost Boost Boost 	The menung agel at No code 11 October Paul N. Bloop The Tuna provides Strateg	 Conservation business of respectory struct. Vehicle generation 	 Kigh van gemeinisten - Facherien indentes - Jampe Tame Konnony - managemeini
Rafial Disercies	National Transmits Transmits Data-scalagemen deraps of lawshal Levies antial ages offset a	Groen Angelinger n Bindgesse Riterin	End-anian increases model End-anian increases increases response dation End-ani prime indepenses Endwarme	 Appart them and inclusion is of plotter lead part fields East production is evaluated

Governance and Legal context




How:

- Investigation of ecological mechanism
- prediction and scenarios (simulating impact)
- > Perturbations, resilience, and ecosystem collapse
- > Communication and policy

Prediction and Scenario:

United Nations : Informal Consultative Process on Ocean and Law of the sea



Torus and the second of the se

Elucidating the drivers of global fisheries production

Investigation of ecological mechanism:

Moowen et al (2014) is fisheries production within LME determined by Bottom up or top-down forcing. Fish and Fisheries

34

Improvements







NF-UBC Nereus Program, Ota, Y.

Summary so far... Ve are developing a model for integrated fisheries study. Potentially extremely valuable to policymakers/conservation practitioners: Individual-based so capable of calculating a range of metrics. Applicable across a range of spatial and temporal scales from global to local leg farm-scale! · Applicable to real, complex scenarios - providing rich information Potentially extremely valuable for unifying fisheries studies and ocean revenuence · Systems ecology, tests how theory/research fits into the bigger system · Identification of gaps in our understanding/predictive ability · Could enable a needs-based data collection strategy



Yoshitaka Ota received his PhD in anthropology from University College London in 2006. As a social anthropologist, he specializes in fishing practices, including the economics, social organization and lifestyles attached to this activity. For 18 months, he lived in Palau, Micronesia, learning fishing as an apprentice of a famous spear-fisherman in town. Through fieldwork, he became interested in socio-cultural aspects of fisheries, particularly how social changes reflect upon the value and materiality of fish and how they create a new social dynamic in the human-ecosystem relationship. While conducting postdoctoral research in the UK, he worked at the University of Kent (Department of Anthropology and Durrel Institute of Conservation and Ecology) for an ethnographic project on English small-scale fisheries and the CHARM Project, an interdisciplinary fisheries management research initiative developed for the Eastern English Channel. He has worked on fieldbased research projects in various locations-Palau (Micronesia, 2000-2001), the English Channel (UK and France, 2003-2009) for ESRC Funded project on European small-scale fisheries), Ache (Indonesia, 2007, for the post-tsunami assessment of local fisheries), Victoria (Australia, 2007, for BA-funded research)-all of which developed his interest in theoretical and methodological perspectives on marine, environmental and socio-economic issues affecting coastal communities. In 2008, he returned to Japan to join a policy think-tank in Tokyo-the Ocean Policy Research Foundation --- which specializes in research and policy suggestions for both international and domestic marine management and ocean governance. At the foundation, Dr Ota worked on issues concerning community-based management, coastal habitat reconstruction (Sato-Umi) and Marine Spatial Planning. In 2011, Yoshitaka joined UBC's Fisheries Centre as the Co-Director of the NF-UBC Nereus program, a partnership between the Nippon Foundation and UBC dedicated to developing an interdisciplinary approach towards the promotion of sustainable fisheries. He is also passionate about supporting the post-tsunami relief for the northern Japanese fisheries communities. He conducted his first research on fisheries communities affected by the disaster in summer 2011.



Making big data available, Stibravy, R.

MAKING BIG DATA AVAILABLE: THE UNIVERSITY OF BRITISH COLUMBIA INSTITUTE OF FISHERIES FIELD RECORD LAB NOTEBOOKS EXPERIENCE⁹

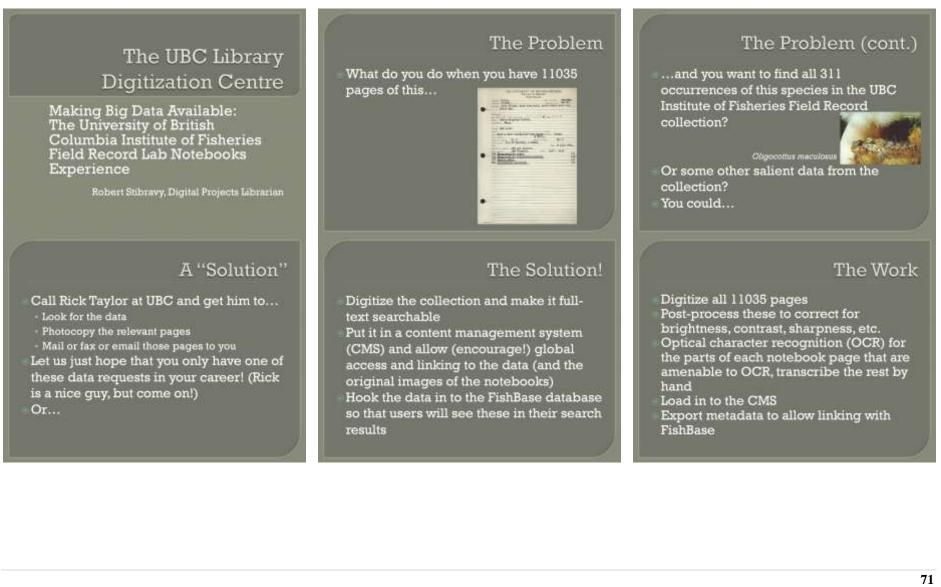
Robert STIBRAVY

Librarian, Digital Projects, Digital Initiatives, Irving K. Barber Learning Centre, UBC; <u>robert.stibravy@ubc.ca</u>

From May 2013 through June of 2014 Rick Taylor, Director and Curator of Fishes, Beaty Museum of Biodiversity and Rob Stibravy, Digital Projects Librarian at the the University of British Columbia Library's Digitisation Centre collaborated on the conversion of 11,200 pages of field records from the Museum's collection from analogue to digital format. Find out how this was accomplished, what the challenges were and how these data will be accessible to researchers and the world at large.

⁹ Cite as: Stibravy, R (2014) Making big data available: the University Of British Columbia Institute of Fisheries Field Record Lab notebooks experience, p. 70-73. In: Palomares, MLD, Taylor, E, Pauly, D (eds.), 12th FishBase Symposium, Big Old Data and Shiny New Insights: Using FishBase for Research. September 8, 2014, Beaty Museum of Biodiversity, University of British Columbia, Vancouver, Canada. A report prepared by the *Sea Around Us* to the Paul G Allen Family Foundation and the Pew Charitable Trusts.

Making big data available, Stibravy, R.



Making big data available, Stibravy, R.



Fujitsu fi-6670A High speed document scanner – this is what we scan large document collection with

Results

11035 pages of difficult-to-access data available to the world

A proof of concept for future endeavours of this nature and the realization that "it can be done!"

Cost: approximately \$22K CAD (not including existing infrastructure) Nice to have: domain expertise for better quality control and possibly faster work

The Work (cont.)

The scanning and the post-processing go well – we have done this before But (there is always a "but") the OCR is a washout – and that leaves us with a single choice

Full Hand Transcription! Uh oh!

Q & A

Questions or Comments? Thank you/Maraming salamat/ Dankeschön/Arigatō/Merci/Gracias/ Dankjewel/Tesekkür ederim/Obrigado!



The (New) Solution

Hand transcription – at first look this does not seem to be practical Sampling various pages, however, and testing these with several different people doing the transcription gives us a result of 12-15 months with two students working on it and my project management

In the end it takes about 14 months

Work With Us!

Interested in working with us on a project and are UBC affiliated or have a

collaborator who is?

Visit digitze.libary.ubc.ca or contact me

to discuss your idea Thanks again!

72

Making big data available, Stibravy, R.

Rob Stibravy is a Digital Projects Librarian at the University of British Columbia Library's Digitisation Centre. He has an undergraduate degree in Integrative Biology from the University of California, Berkeley and a Master of Library and Information Science from the University of British Columbia School of Library, Archival and Information Science. He manages digital projects for the Library and oversees the Digitisation Centre's infrastructure.



Spaceship Earth, Nauen, C.

SPACESHIP EARTH - SUMMARY OF AN UNUSUAL INTERNATIONAL ROUNDTABLE¹⁰

Cornelia E. NAUEN

Mundus maris – Sciences and Arts for Sustainability, Brussels, Belgium; <u>ce.nauen@mundusmaris.org</u> – <u>www.mundusmaris.org</u>

The diversified uses and users of FishBase are a good illustration of making the hidden potential of data and information visible, once they become available in the public domain and can be used in both planned and unexpected ways. Using FishBase for art work was certainly not in the original intentions, but has become yet another one of the unexpected uses. It opens up opportunities for storytelling and listening to stories as an exploration of what lies hidden between the data and disciplines and what new insights and action opportunities we gain from the confrontation of diverse expertise and experiences.

Concern for the gravity of threats to the ocean was the motivation to host the international roundtable "Spaceship Earth" at the Peter Wall Institute for Advanced Studies in Vancouver in an unconventional format. Blending science, arts, diverse disciplines, cultures and practices, the roundtable created the conditions to discover rich trajectories to our individual and collective sustainability in relation to maritime and coastal sub-systems. Methods of action research combined with art of hosting approaches created the conditions for new collective intelligence and new storylines to emerge. The individual and group learning journeys of participants embarked on led to a host of action lines. Several projects aiming to bring about change are already underway or even accomplished. The greatest challenge is to keep the energy and motivation to act during the roundtable alive once participants have returned to their respective working environments. But the format has certainly potential to bridge the well-known gap between knowledge and action.

¹⁰ Cite as: Nauen, C (2014) Spaceship Earth - summary of an unusual international roundtable, p. 74-77. In: Palomares, MLD, Taylor, E, Pauly, D (eds.), 12th FishBase Symposium, Big Old Data and Shiny New Insights: Using FishBase for Research. September 8, 2014, Beaty Museum of Biodiversity, University of British Columbia, Vancouver, Canada. A report prepared by the *Sea Around Us* to the Paul G Allen Family Foundation and the Pew Charitable Trusts.

Spaceship Earth, Nauen, C.



Spaceship Earth - Summary of an Unusual International Roundtable

Cornelia E. Nauen ⁽¹⁾ presented by U. Rashid Sumaila ⁽²⁾

(1) Mundus maris Sciences and Arts for Sustainability asbl (2) Fisheries Economics Unit University of British Columbia

FishBase Symposium, Vancouver, 08/09/2014

Glocal

The tyranny of small decisions is at least partially to blame for the sorry state of affairs of the ocean and its inhabitants

- sector and disciplinary perspectives prevail

- most individuals and companies optimise their decision for local conditions only.

Yet the ocean is a global system and interconnected not only hydrologically, biologically, but economically, socially and in so many other dimensions.

But, many are not engaged or even aware...

Unexpected Consequences

Public EU funding for FishBase was justified in the 1990s as support to fisheries sector administrations in developing countries. Through the FB guest book we found users and uses in:

- Fisheries Departments
- Students in school and higher education
- Recreational fishers and angling trip organisers
- Artists
- Customs Services...

Source: Nauen, C.E., 2006. Implementing the WSSD decision of restoring marine ecosystems by 2015 – Scientific information support in the public domain. Marine Policy, 30:455-461.

New understanding, fresh narratives

- So, we are looking for new perspectives on 'old problems' that should be
- Cross-fertilised from a variety of fields of experience and enquiry to ensure robustness,
- Grounded locally, where operational capabilities are,
- but conscious of global connections.

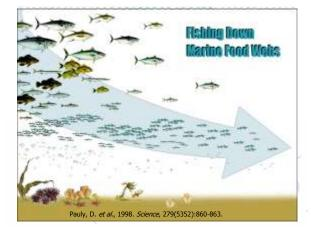
They should be understandable to and understood by the many

Thus: How to tell stories about the ocean that engage? One well-known visual example.

The Challenges are becoming bigger and more interconnected

Need to question eternal growth: reality check

- The resources on Earth are finite, even though we are very ingenious in finding new technical fixes - right now by borrowing from the future
- Our Earth is quite unique within the accessible parts of the universe, we better make it work
- We produce enough food to feed everybody, but 1 billion is obese and 1 billion is hungry
- Three major "environmental" challenges: Overfishing, climate change with acidifcation and pollution – how to act more



Spaceship Earth, Nauen, C.

Spaceship Earth – International Roundtable at PWIAS

actions for ocean health.

methods. The aim was to generate new insights through crossfertilization and unconventional ways of learning in order to initiate new projects and other

Scientists, practitioners, artists from different places and cultures were invited to 5 days of intense exchange using participatory research



The "big issues" we identified

- Resource overexploitation
- Climate collapse
- Pollution
- Institutions
- Global capital
- Social inequality
- Human affect and emotions
- The connectedness of issues

"Levers for action" are, among others, passionate people, engaging narratives ...

Listening to and telling stories that matter

Sharing examples of good

fields allowed to harvest a

"success" and can be used

fair number of principles

that contribute to

in future action.

experiences in different



Another method used to blend what we already know in different professions and cultures was "mind mapping". We clustered ideas around big concepts.

Learning journeys spawning projects

Groups and individuals focused on different levers reporting back from their learning journeys, through recitals, film, scientific papers, exhibition planning thus opening minds for new opportunities.





Analysing our mindmap and the big challenges to the ocean, we extracted what we considered "levers" enabling action for positive change.



Working on project proposals arising

• How to model Spaceship Earth? - Alan Mackworth

Instead of "broadcasting"

the following day to find

on the levers identified.

innovative ways for acting

individual work results,

- Can we capture our experience in an open access book? - Cornelia Nauen
- · What other written output can we produce? -Rashid Sumaila
- What does it take to bring "Fish-Credits" currency on its way? - Paolo Dini
- Can we expand the conversation to include ecotheology and build on the aboriginal spirituality? -Nigel Haggan
 - What do we need to do to produce a contrasted global video interview about the ocean? - Dyhia Belhabib



The scene was set for project planning using the Pro-Action Café format in smaller groups and reporting the results back to the whole group again.

Spaceship Earth, Nauen, C.



For more ...

http://www.spaceshipearth.pwias.ubc.ca

http://www.mundusmaris.org

We encourage and welcome cooperation

to use FishBase for developing ever more engaging stories that shift perceptions about what is necessary and possible and enable positive change.

Cornelia Nauen holds a PhD in marine ecology/fisheries science from Kiel University, Germany. She worked in FAO's Fisheries Department starting in the late 1970s in relation to the species identification programme (biodiversity) and on aquatic and coastal pollution issues (consumer safety levels in and advisories). Between 1986 and 2012, she served in the European Commission in development cooperation and in international science cooperation. Subject areas were aquatic resources management and restoration, water systems and policy and lately science and innovation policy cooperation with Latin America. Critically engaged science to support policy and action for social inclusion and living and being in sustainable ways were a major focus. Since 2010 she heads the international non-profit association Mundus Maris – Sciences and Arts for Sustainability. Mundus Maris seeks to combine scientific concepts with practice embedded in local and global cultural spaces. It supports awareness raising and education about the ocean, e.g. through promoting conversations that matter and enable action. In May 2014, she co-organised the international Roundtable "Spaceship Earth" at the Peter Wall Institute for Advanced Studies at UBC Vancouver.



Thanks!

info@mundusmaris.org

IsotopeBase, Miller, T. and Palomares, M.L.D.


ISOTOPEBASE: A NEW STABLE ISOTOPE-BASED TROPHIC ADDITION TO FISHBASE AND SEALIFEBASE 11

Todd MILLER, Division of Fish and Wildlife, Commonwealth of the Northern Mariana Islands, Saipan, Marianas Protectorate; <u>tmiller.dfw@gmail.com</u> and Maria L.D. Palomares, *Sea Around Us*, Fisheries Centre, UBC, Vancouver, Canada.

Over the last two decades stable isotope analysis (SIA) has become one of the most common and widely used tools in aquatic trophic ecology. Stable isotopes of both carbon (δ^{13} C) and nitrogen (δ^{15} N) are used in measuring organism relative trophic position, ontogenetic shifts and source production, and can be expanded in understanding organism movement/migration, biomagnification of contaminants, and as a precursor measure of eutrophication. As a result SIA has amassed a large literature base of stable isotope values and trophic level estimates across species and ecosystems that can be integrated into biodiversity information portals such as SeaLifeBase. Here we introduce IsotopeBase, a new addition to FishBase and SeaLifeBase that contains literature-based isotope values ($\delta^{15}N$, $\delta^{13}C$ and $\delta^{34}S$) and isotopebased trophic level estimates of invertebrates, fish, birds and marine mammals. The addition of IsotopeBase allows for direct linking of isotope values and trophic levels in space and time to the range of parameters provided in SeaLifeBase. In addition, IsotopeBase provides linear equations for ontogenetic length-isotope shifts in species of invertebrates and fish. Presently IsotopeBase has values for over 1,000 taxonomic groups/species from invertebrates, fish, birds and marine mammals from marine and estuarine systems around the world. The isotope values and trophic level estimates are linked to location and time, therefore providing researchers with temporal-spatial benchmarks from which to compare isotope values (baselines) and potential changes in relative trophic position of species. Limitations and assumptions in the use of stable isotopes as trophic estimates exist however, and IsotopeBase addresses these by an evaluation protocol to limit spurious assignments of trophic level and to help guide the user.

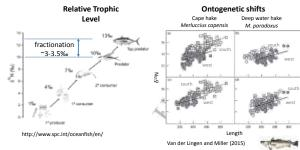
¹¹ Cite as: Miller, T, Palomares MLD (2014) IsotopeBase: a new stable isotope-based trophic addition to FishBase and SeaLifeBase, p. 78-81. In: Palomares, MLD, Taylor, E, Pauly, D (eds.), 12th FishBase Symposium, Big Old Data and Shiny New Insights: Using FishBase for Research. September 8, 2014, Beaty Museum of Biodiversity, University of British Columbia, Vancouver, Canada. A report prepared by the *Sea Around Us* to the Paul G Allen Family Foundation and the Pew Charitable Trusts.

IsotopeBase, Miller, T. and Palomares, M.L.D.

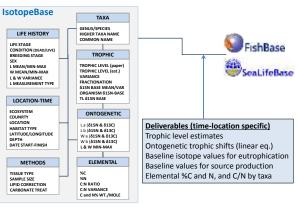


δ¹⁵N – Trophic Level Measures

Nitrogen isotopes can measure relative trophic across a wide range of taxa and size classes

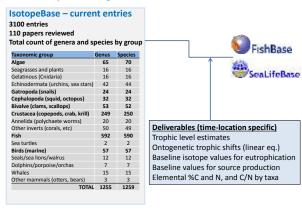


IsotopeBase Structure & Integration into FishBase and SeaLifeBase

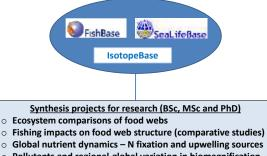


IsotopeBase, Miller, T. and Palomares, M.L.D.

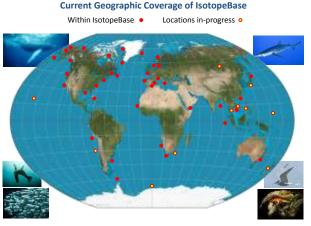
IsotopeBase Integration into FishBase and SeaLifeBase



IsotopeBase Integration into FishBase and SeaLifeBase



- $\circ~$ Pollutants and regional-global variation in biomagnification
- Tracing global trends in eutrophication and hypoxia



Assumptions and limitations of using stable isotopes

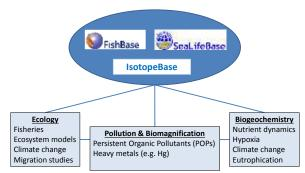
1) Fish, birds, and marine mammals move around a lot, and they may cross over different baselines.

2) Isotopic fractionation factor ($\delta^{15}N$ ~3.4‰) is not well-resolved. Fractionation varies by relative trophic level and protein content of diet. IsotopeBase can always correct this as we understand more.

3) Tissue/isotope turnover rate – how long does it take to isotopically match diet? This can also vary.

The above will eventually be resolved as the field of isotope ecology grows. IsotopeBase can easily adjust to these changes.






Research fields that use stable isotopes in conjunction with information from FishBase and SeaLifeBase.

The future of IsotopeBase

From only approximately 100 papers we obtained values from over 1250 species covering the major ecosystems; there remains >1000 papers that can be added, and this number grows monthly.

New Advances: Compound Specific Stable Isotope Analysis - Accurate for trophic level - Expansive - New component of IsotopeBase



http://www.aori.u-tokyo.ac.jp

IsotopeBase, Miller, T. and Palomares, M.L.D.

Conclusions

- IsotopeBase provides the first globally-centralized source of stable isotope data for ecologists; this information will be directly linked to the central biodiversity portals of SeaLifeBase and FishBase
- Specific deliverables from IsotopeBase are (by time and location):
 - Trophic level estimates Ontogenetic trophic shifts (linear eq.) Baseline isotope values for eutrophication Baseline values for source production Elemental %C and N, and C/N by taxa
- Limitations and assumptions for using stable isotopes mobile/migrating animals, and unknowns in trophic fractionation (TF) and isotope turnover rates exist.
- IsotopeBase can adjust trophic level estimates as new information is obtained on TF and turnover rates.
- Advances in compound-specific stable isotope (CSSI) methods are addressing the above limitations, and IsotopeBase is planning to include CSSIs.

Todd Miller is the Head of Fisheries for the Commonwealth of the Northern Mariana Islands (CNMI), Marianas Protectorate (USA). He received his PhD from Oregon State University in Fisheries studying trophic ecology of the Northern California Current pelagic ecosystem. From there he moved to a post-doctoral and eventually Associate Professor position at Ehime University in Japan, performing food web and pollution research in Japan, Philippines, Vietnam, South Africa and Namibia. His current position in the CNMI covers life history evaluation, ecology and management of coral reef and bottom fishes. Recent projects include studying trophic plasticity of parrotfishes and surgeonfishes related to phase shifts in coral reef systems, and examining genetic connectivity of reef fishes along the Marianas Archipelago.



Philippine capture fisheries, Hilomen, V.

PROBLEMS IN CAPTURE FISHERIES IN THE PHILIPPINES: COSTS OF INACTION¹²

Vincent HILOMEN

Biodiversity Management Bureau, Department of Environment and Natural Resources, Republic of the Philippines; <u>vvhilomen@up.edu.ph</u>

The various problems in capture fisheries in the Philippines were revisited and the costs of inaction were evaluated for the small trawl fishery in San Miguel Bay in the Bicol region. Length-frequency data were obtained for Alepes djedabba, the fourth most abundant catch in San Miguel Bay in 2001. Size at first sexual maturity for A. djedabba was determined at 13.4 cm. Nearly 89% of the catch of A. djedabba was below the size at first sexual maturity. Information on the growth rates of A. djedabba was obtained from FishBase to determine length of time fish reaches size at first sexual maturity from actual mean size of catch. Results show the mean size of the catch will exceed size at first sexual maturity in about 4 months. The shift in the length frequency data of fish was projected to 4 months using a natural mortality rate of 20%. The biomass of actual catch and the projected catch was evaluated and valued using current prices. Results showed that catching this fish at sizes above the size at sexual maturity increases catch biomass nearly 3 times and monetary value 4.3 times than actual practice. The gain for waiting for this fish to grow before they should recruit to the fisheries was estimated at about PhP 6,600 per day per trawl and translates to PhP 76M annually for this species alone. Important strategies to change fishing practices of locals are discussed in the paper.

¹² Cite as: Hilomen, V (2014) Problems in capture fisheries in the Philippines: costs of inaction, p. 82-85. In: Palomares, MLD, Taylor, E, Pauly, D (eds.), 12th FishBase Symposium, Big Old Data and Shiny New Insights: Using FishBase for Research. September 8, 2014, Beaty Museum of Biodiversity, University of British Columbia, Vancouver, Canada. A report prepared by the *Sea Around Us* to the Paul G Allen Family Foundation and the Pew Charitable Trusts.

Philippine capture fisheries, Hilomen, V.

Problems in Capture Fisheries in the Philippines: Cost of inaction

Vincent V Hilomen Institute of Biological Sciences University of the Philippines Los Banos

Biodiversity Management Bureau Department of Environment and Natural Resources

Need to communicate problem with policy makers...

- Do not listen to usual presentation of findings and new ideas
- BUT we get their attention if shown monetary value of resources...
- There was a need to be creative...
- FishBase information...

Problems in capture fisheries in the country

Overfishing

- Multi-gear/multi-species fisheries
- Gear conflicts (commercial vs artisanal)
- Destructive fishing methods (e.g. trawl, blast fishing)
- Habitat degradation
- Burgeoning population
- Poor enforcement of relevant laws

Randall, JE

Research inadequacies

Focus: San Miguel Bay, Bicol Region, Philippines Top 10 Species:

1. Stolephorus spp.

4. Alepes djedabba

6. Sardinella spp.

7. Acetes spp.

5. Portonus pelagicus

8. Trichiurus haumela

Together accounted 80%

of total catch (2002 data)

9. Leiognathus spp. 10.Penaeus spp.


3. Dendrophyssa russelli

2. Otolithes ruber

Total of 9 bays included in the study

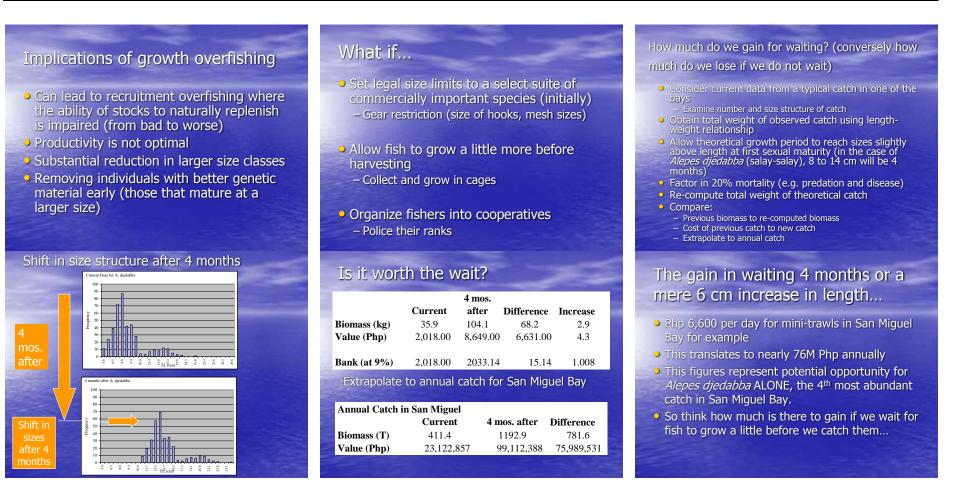
- Lingayen Gulf, Manila Bay, San Miguel Bay, Sogod Gulf, Davao Gulf, Macajalar Bay, Gingoog Bay, Butuan Bay, Honda Bay, 2 other bays in Visayas
- Catch data history was available only for 6 of 9
- Study detected growth overfishing in all 9 bays/gulfs

Growth overfishing



- Detected in all 9 bays included in the study but intensity varies between bays
- Sizes of several species in top 10 of catch fall below size of first sexual maturity except
- Davao Gulf
- Honda/Puerto Princesa Bays
- Gingoog/Butuan

Philippine capture fisheries, Hilomen, V.



Philippine capture fisheries, Hilomen, V.



Vincent V. Hilomen has nearly 28 years of work experience as a marine biologist specializing in reef fish ecology, fisheries and marine protected areas. His work experience includes 26 years in the academe teaching basic and advance zoology courses, particularly, in allied fields of marine science. His academic experience include more than 23 years of studies for marine protected areas, coastal resources management, fisheries biology, and marine biodiversity projects in marginalized sectors of society in the Philippines for purposes of planning and policy formulation. He has also conducted studies for environmental impact studies, monitoring coastal environment, surveys for baseline assessment of coastal environment for a wide variety of sectors such as oil and gas, mining industry, power plants, coastal industrial areas and ecotourism. His experience covers projects in coastal baseline assessment in the ASEAN Region and the Middle East. He is presently on secondment Associate Professor in Zoology of the Institute of Biological Sciences, University of the Philippines Los Baños and is the Executive Director for Priority Programmes of the Biodiversity Management Bureau of the Department of Environment and Natural Resources.



Trophic level of Northeastern Aegean Sea bottom trawl fishery, Keskin, Ç.

ESTIMATION OF MEAN TROPHIC LEVEL OF THE BOTTOM TRAWL FISHERY IN THE NORTH-EASTERN AEGEAN SEA (EASTERN MEDITERRANEAN) 13

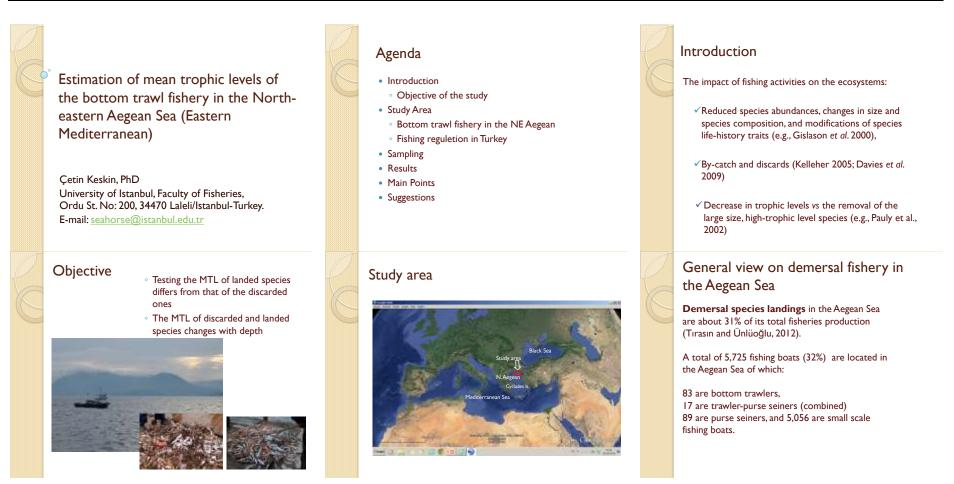
Çetin KESKIN

University of Istanbul, Faculty of Fisheries, Ordu St. No: 200, 34470 Laleli/Istanbul-Turkey; <u>seahorse@istanbul.edu.tr</u>

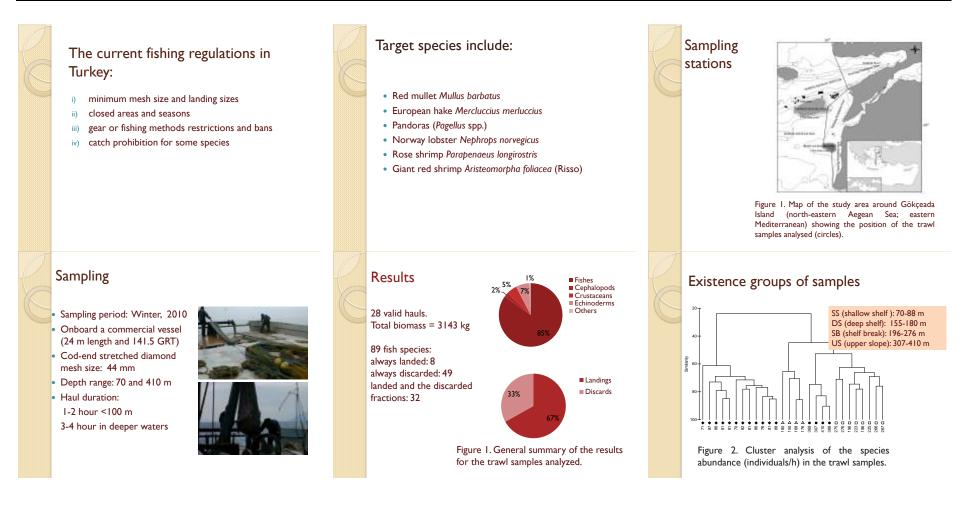
Commercial discards of bottom trawl was studied in fishing grounds around Gökçeada Island in the north-eastern Aegean Sea. All the samples were collected on board a commercial trawler under commercial fishing conditions between 70 and 410 m depth from December 2009 to February 2010. A total of 3143 kg of biomass were caught in the 28 valid hauls. Of that amount, 2101 kg (67%) were landed and 1042 kg (33%) were discarded. Eighty nine fish species comprised the 85% of the total catch. Eight fish species were always landed, 49 always discarded, and 32 appeared both in the landed and the discarded fractions. Mean weighted trophic level of the discarded fishes was significantly lower than landed. The results of this short time study show that bottom trawl fishery removes higher trophic level species from the ecosystem and support fishing down effect.

¹³ Cite as: Keskin, Ç (2014) Estimation of mean trophic level of the bottom trawl fishery in the northeastern Aegean sea (eastern Mediterranean), p. 86-90. In: Palomares, MLD, Taylor, E, Pauly, D (eds.), 12th FishBase Symposium, Big Old Data and Shiny New Insights: Using FishBase for Research. September 8, 2014, Beaty Museum of Biodiversity, University of British Columbia, Vancouver, Canada. A report prepared by the *Sea Around Us* to the Paul G Allen Family Foundation and the Pew Charitable Trusts.

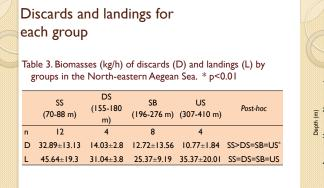
Trophic level of Northeastern Aegean Sea bottom trawl fishery, Keskin, Ç.



Trophic level of Northeastern Aegean Sea bottom trawl fishery, Keskin, Ç.

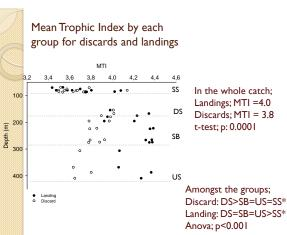


Trophic level of Northeastern Aegean Sea bottom trawl fishery, Keskin, Ç.



Finally,

The negative impact of trawl fishery cannot be handled only with the present fishing regulations in Turkey, since this can affect food web structure and ecosystem functioning.



Suggestions

For better fisheries governance,

- Strict enforcement of the fisheries rules is requested and needed
- There are some closed areas (Saroz Bay) and around Gökçeada Island, but;
- Management plan for the Saroz Special Protected Area is needed, but there is NO MANAGEMENT Plan right now
- For Gökçeada, a very small protected area exists, but this area should be enlarged.

Major points

- ✓ In the North-estern Aegean, The MTI of the discarded fish was significantly smaller than that of the landed fish.
- ✓ The MTI of the whole catch (3.9) was lower than in the past [TMI₁₉₉₈ =4.1; It was estimated by using Gurbet and Kara (1999)]
- ✓ Mediterranean hake, Merluccius merluccius, the deeper self water (155-180 m) around Gökçeada was the main discarded fish with high troph (discasd size changed: 10 to 23 cm; mod: 14 cm).

NEVERTHELESS:

- Protection of the fisheries stocks in the Northern Aegean Sea, concerted action is needed between Turkey and Greece, mostly with shared stocks.
- High Sea marine protected area is one of the option for the protection of the demersal stocks .

Trophic level of Northeastern Aegean Sea bottom trawl fishery, Keskin, Ç.

Çetin Keskin received MSc and PhD degrees in Fisheries Science from the Institute of Science, University of İstanbul in 1994 and 2002, respectively. In 1994, she became a Research Assistant at the Department of Marine Biology, Faculty of Fisheries at the University of İstanbul, and stayed on to become Assistant Professor in 2006, and Associate Professor in 2013. Her current research interests include diversity, distribution and community structure of fishes in the eastern Mediterranean. FishBase has been one of her interests after her postdoc in 2013 at the Fisheries Centre, UBC.



Brazilian freshwater fish species by state, Freire, K. et al.

OCCURRENCE OF BRAZILIAN FRESHWATER FISH SPECIES BY STATE¹⁴

- Kátia de Meirelles Felizola FREIRE, Laboratório de Ecologia Pesqueira (LEP), Departamento de Engenharia de Pesca e Aquicultura (DEPAQ), Universidade Federal de Sergipe (UFS), Rua Mal. Rondon S/N, Jardim Rosa Elze, São Cristóvão-Sergipe-Brasil, CEP: 49100-000; <u>kfreire2006@yahoo.com.br</u>
- and Isaac Trindade Santos, LEP/UFS; Thaisa Accioly de Souza, Laboratório de Oceano, Departamento de Botânica, Ecologia e Zoologia, Universidade Federal do Rio Grande do Norte (UFRN), Campus Universitário Lagoa Nova, Natal – Rio Grande do Norte – Brasil, CEP: 59078-970; Danyhelton Douglas Farias Dantas, Laboratório de Ecologia Aquática (LEA)/UFRN; Ronaldo Angelini, Departamento de Engenharia Civil/UFRN


Brazil possesses the highest diversity of freshwater fishes in the world, with 3,152 species reported. It is followed by China, Indonesia, the Democratic Republic of the Congo, and United States of America with 1,605, 1,209, 1,138, and 1,001 species, respectively. All the other countries have less than 1,000 freshwater fish species. Brazil has a large continental area and very diverse hydrographic basins. One of the initial steps when planning to carry out a study is to secure a checklist of species found in that study area (such as state, river, basin). Except for some rare cases, such as the state of Pernambuco for which an electronic atlas was prepared, there is no list easily available for freshwater fish species by state in Brazil. FishBase currently has a partial list for freshwater species that reports 1-68 species by state, which is unrealistic and reveals that no effort was done yet to compile a more comprehensive list. Thus, we propose a study to be primarily based on CLOFFSCA to remedy this situation. This database will be complemented by information provided by local sources, and the data will be made available through FishBase. This new list, together with a database for common names for freshwater fish species, previously compiled by the first author will allow for the reconstruction of catch statistics for Brazilian continental waters that should also be made online for wider and easy usage. Preliminary results indicate the occurrence of 11-444 species by state, with the highest fish diversity found in the state of Amazonas, whereas the highest diversity of marine fishes is found in the state of Rio de Janeiro.

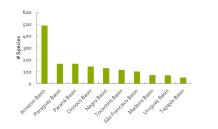
¹⁴ Cite as: Freire, K, Trinidade-Santos, I, de Souza, TA, Farias Dantas, DD, Angelini, R (2014) Occurrence of Brazilian freshwater fish species by state, p. 91-94. In: Palomares, MLD, Taylor, E, Pauly, D (eds.), 12th FishBase Symposium, Big Old Data and Shiny New Insights: Using FishBase for Research. September 8, 2014, Beaty Museum of Biodiversity, University of British Columbia, Vancouver, Canada. A report prepared by the *Sea Around Us* to the Paul G Allen Family Foundation and the Pew Charitable Trusts.

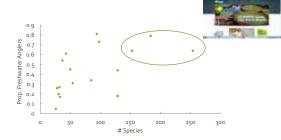
Brazilian freshwater fish species by state, Freire, K. et al.



Brazilian freshwater fish species by state, Freire, K. et al.







WHERE TO GO FROM HERE

 Compiling landing statistics for the stat Sergipe (starting point) – ungraduate the Link between common and scientific na Sergipe based on local sources (database names)
 Reconstruct catch statistics for Sergipe Extension of the catch database to othe

s (database of for Sergipe by taxon ase to other states se available online de Santos (São

Brazilian freshwater fish species by state, Freire, K. et al.

ACKNOWLEDGEMENTS

 FishBase Consortium for allowing me to present recent advances in data entry for Brazil

 CAPES (Coordenação de Aperfeiçoamento de Pessoal de Nível Superior) for covering my trip expenses

To Emily and Josephine (FishBase) for kindly and readily attend all my numerous data requests



Kátia Freire was born in Sergipe, Brazil and moved to Rio Grande do Sul to do her undergraduate study in Oceanology. She got her MSc in Biological Oceanography also in Rio Grande do Sul, while studying feeding habits of Engraulis anchoita in southern Brazil. She moved to Rio Grande do Norte where she did a specialization in Statistics. She worked in Paraíba and Pernambuco as a professor and researcher, respectively. In 2000, she moved to Vancouver, Canada to pursue her PhD with Dr. Daniel Pauly studying the impact of fisheries on the ecosystem of north-eastern Brazil. Back in Brazil she got teaching/researcher positions in the states of Bahia, Rio Grande do Norte and more recently Sergipe. Katia's other interests include children's books, common names of fishes, and instrumental English. She has been contributing to FishBase since 2001 and to SeaLifeBase since 2010. Katia joins the FishBase Symposium with funding via the CAPES/Brazil.

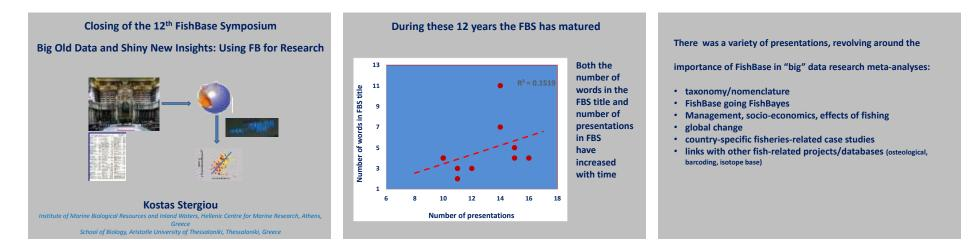


CLOSING REMARKS

CLOSING OF THE 12TH FISHBASE SYMPOSIUM: BIG OLD DATA AND SHINY NEW INSIGHTS: USING FISHBASE FOR RESEARCH ¹⁵

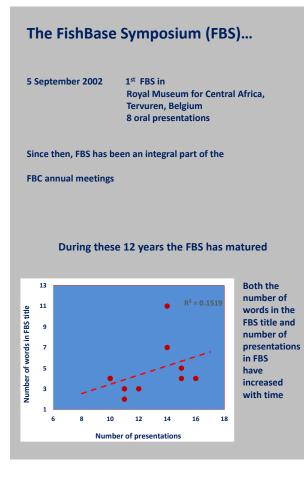
Konstantinos I. Stergiou

Aristotle University of Thessaloniki and Institute of Marine Biological Resources and Inland Waters; <u>kstergio@hcmr.gr</u>



¹⁵ Cite as: Stergiou, K (2014) Closing of the 12th FishBase Symposium: Big Old Data and Shiny New Insights: Using FishBase for Research, p. 95-97. In: Palomares, MLD, Taylor, E, Pauly, D (eds.), 12th FishBase Symposium, Big Old Data and Shiny New Insights: Using FishBase for Research. September 8, 2014, Beaty Museum of Biodiversity, University of British Columbia, Vancouver, Canada. A report prepared by the *Sea Around Us* to the Paul G Allen Family Foundation and the Pew Charitable Trusts.

CLOSING REMARKS



FBS	Title	Year	Location	Date	Place	Talks
1 st		2002	Tervuren, Belgium	5 Sep	RMCA	8
2 nd	FishBase uses	2004	Paris, France	2 Sep	MNHM, Grande Galerie de l'Évolution	11
3 rd	Fish and more	2005	Thessaloniki, Greece	31 Aug	AUTh, Central Library	12
4 th	Fish in ecosystems	2006	Vancouver, Canada	6 Sep	FC-UBC, Aquatic Ecosystems Research Laboratory	11
4	Fish Diversity and Aquatic Databases	2007	Tervuren, Belgium	5 Sep	RMCA, Okapi Room	15
6 th		2008	Quingdao, China	1 Sep	CAFS, Yellow Sea Fisheries Research Institute, R 1601	17
7 th	Darwin, names and databases	2009	Rome, Italy	9 Sep	FAO, Iran Room	10
8 th	20 years of FishBase	2010	Kiel, Germany	6 Sep	IFM-GEOMAR	16
9 th	Biogeographical modelling in FishBase	2011	Stockholm, Sweden	5 Sep	NHM	10
10 th	Fish diversity: a look from different angles	2012	Tervuren, Belgium	11 Sep	RMCA, Conference room (CAPA Building)	14
11 th	More fish and more	2013	Thessaloniki, Greece	2 Sep	AUTh, Center for Dissemination of Scientific Results	15

Impact of FishBase

FishBase has been evolved into a highly

- dynamic
- versatile
- ecological tool for

fish and fisheries research.

This is because it has transformed





Overall, during 2002-2014:

- 12 symposia organized
- 8 cities in 8 countries
- number of talks delivered increased to about 14-16
- 153 talks

These talks were on various aspects related to:

- Informatics
- Fish and non-fish
- Charles Darwin
- Biodiversity
- Modeling
- Ecosystems, conservation, management.

FishBase as a reference has penetrated into the



- primary aquatic
- general literature
- review literature
- · aquatic and general books and textbooks

CLOSING REMARKS



In 1985-1994, Kostas was a research associate at the National Centre for Marine Research (NCMR, now HCMR, Greece). In 1995-2001, he served as an Assistant Professor, and since 2006 as a Professor at the School of Biology, Aristotle University of Thessaloniki. He teaches both under-graduate and graduate courses on Ichthyology, Fisheries Biology, Fisheries Resources and Management and Time-Series Analysis. He was the Director of the Laboratory of Ichthyology, School of Biology in 2007-2013. His research interests are on fish life-history and population dynamics, fisheries ecology, modeling and forecasting, and ecosystem management, and bibliometrics. He was a member of the EU STCFM committee (1997-2002) and the Coordinator of the Fishery Science Task of CIESM (International Commission for the Scientific Exploration of the Mediterranean Sea). In 2001-2004, he became the Head of the CIESM Subcommittee on Living Resources and co-Chair of the CIESM Committee on Living Resources and Marine Ecosystems in 2004-2007. He acted as the National Coordinator of FishBase for Greece (since 1998) and since 2004 is the representative of the Aristotle University (School of Biology, Department of Zoology) to the FishBase Consortium. He serves on the Editorial Board of the journals Fisheries Research, Ethics in Science and Environmental Politics and Journal of Biological Research. He is also a contributing editor of the journal Marine Ecology Progress Series, Associate Editor for the FishBase Section (responsible for 'Short Communications in Ichthyology') in the journal Acta Ichthyologica et Piscatoria, Associate Editor for the journal Mediterranean Marine Science and Academic Editor of the journal Plos-One. He has contributed about 135 papers in peer-reviewed journals, 20 book chapters, one book, as well as more than 220 other publications (i.e. conference proceedings, special publications, newspaper and magazine articles) and co-authored 25 technical reports.



ACKNOWLEDGEMENTS

We wish to thank the sponsors who made the participation of most of our speakers possible, the key people being:

- Mr Mathieu Leporini, Scientific Attaché, Consulate General of France in Vancouver;
- Dr Yoshitaka Ota, Program Co-Director of the Nereus Program; and
- Dr Mary Ann Bimbao, Executive Director, FishBase Information and Research Group.

We equally wish to thank those who helped in the organization of this Symposium:

- Ms Alice Dubot, Press and Communications Advisor, Consulate General of France in Vancouver;
- Ms Nicole Gibillini, Sea Around Us Communications Officer, UBC Graduate School of Journalism;
- Ms Mairin Kerr, Marketing, Communications and Events Coordinator and Ms Jacqueline Chambers, Education and Outreach Manager, Beaty Biodiversity Museum;
- Mr Michael Yap, Ms Joann Glorioso, Ms Rachel Atanacio and Mr Daryl Nikasius Santos, FishBase Information and Research Group;
- Ms Dayna Szule, Sea Around Us Administrative Assistant, whose help was instrumental in ironing the small but many details of this Symposium's organization and Ms Pamela Rosenbaum, Fisheries Centre Manager, who guided us through the many other details we overlooked.

Finally, we are grateful to the Paul G Allen Family Foundation for the generous grant to the Sea Around Us, which includes a sub grant to the FishBase Information and Research Group.

This report is the product of a scientific collaboration between the Pew Charitable Trusts and the Sea Around Us.

www.seaaroundus.org

1900

SEA AROUND US PROJECT Fisheries Centre The University of British Columbia 2202 Main Mall, 3rd Floor Vancouver, B.C. V6T 1Z4

Phone1-604-822-2731Fax1-604-822-8934

